



# $\mathbf{G} \times \mathbf{E}$ evaluation for feed barley genotypes evaluated in country by AMMI analysis

### R. P. S. Verma, A. S. Kharab, J. Singh, Vishnu Kumar, Indu Sharma and Ajay Verma\*

Indian Institute of Wheat and Barley Research, Karnal 132001 (Haryana), INDIA \*Corresponding author. E-mail: verma.dwr@gmail.com

Received: November 14, 2015; Revised received: May 11, 2016; Accepted: July 21, 2016

**Abstract:** AMMI analysis of feed barley genotypes exhibited highly significant effects of environments, genotypes and interactions for both the years. The major portion of the total variance was described by the environmental effects up to 45.6% and 42.3% in respective years. The genotypes effects contributed marginally as of only 8.6% and 6.9% of total variation. The significant interaction effects were partitioned into IPCA1, IPCA2, IPCA3 and IPCA4; which explained upto 42.4, 18.3, 9.7 and 8.1% of the first year and 32.2, 20.3, 15.6 and 10.5% for second year. The cumulative effect of first two interaction principal components comes out to 60.7% and 52.3% respectively. Maximum genotype yield during study period varied from 49.8 to 48 whereas the lowest yield ranged from 37 to 36.4 q/ ha. AMMI stability index identified genotypes G9(BH 972), G15(JB 274) for former and G23(DWRB 109) & G2(KB 1205) for latter year. AMMI distance marked G15(JB 274) & G7(NDB 1561) for first and genotypes G26(UPB 1034) & G23(DWRB 109) for the second year. Desirable genotypes for selection would be G11(PL 871), G27(PL 872) and G23(DWRB 109), G20(BH 946) for respective years a per the GSI score. Genotypes with IPCA-1 scores close to zero identified G1(PL 751), G9(BH 972) and G27(PL 872 ) for first year and G5(RD 2786), G4(NDB 1554) and G24 (UPB 1036) for second year would have wider adaptation to the tested environments as per AMMI graphical plots.

Keywords: ASV, Biplots, D, GSI, GxE interaction, IPCA, MET

### INTRODUCTION

Barley crop is suitable for diverse production conditions of the India owing to its tolerance to biotic and abiotic stresses. This cereal crop is popularly grown as feed in many parts of the world including Indian subcontinent. The Barley Network under All India Coordinated Wheat and Barley Improvement Programme (AICW&BIP) develops new genotypes to sustain barley production in the country through multi-location trials. Higher yield is one of the prime objectives of the barley improvement programme.

Genotype by environment interaction (GxE) refers to the differential responses of genotypes across environments (Abdipur & Vaezi , 2014). The popular ANOVA procedure describe the genotypic main effects under the assumption of an additive model, while, PCA based on multiplicative model, does not describe the additive main effects. Although the linear regression models combine both additive and multiplicative components however, the interaction affects gets confounded with the main effects (Alake & Ariyo, 2012). The additive main effects and multiplicative interaction (AMMI) model, describes interaction effects more effectively. The use of graphical biplot methodology explains the complex interaction in a much simpler manner (Bavandpori et al., 2015). AMMI biplot analysis is considered to be an effective tool to diagnose interaction patterns graphically. The biplot display based on PCA scores of genotypes and environments provides visual inspection and interpretation of interaction (Dehghani *et al.*, 2006). Hence, this study was conducted to quantify the magnitude of genotype x environment interaction and stability performance of barley genotypes evaluation under multi-location trials. The objectives of this study were to (i) interpret genotypeenvironment interaction of yield performances by AMMI analysis (ii) differentiate barley genotypes as per the various statistics defined on AMMI models estimates.

### **MATERIALS AND METHODS**

The AMMI model is usually referred to as biplot analysis and model for main effects and GE interaction effects defined as (Zobel *et al.*, 1988):

$$Y_{ij} = \mu + gi + e_{ij} + \sum_{k=1}^{n} \lambda_k \gamma_{ik} \delta_{jk} + \rho_{ij}$$

where  $Y_{ij}$  is the yield of the i-th genotype in the j-th environment;  $\mu$  is the grand mean; gi. and e.j are the genotype and environment deviations from the grand mean, respectively;  $l_k$  is the eigen value of the Principal Component analysis axis k;  $g_{ik}$  and  $d_{jk}$  are the genotype and environment principal component scores (eigenvectors) for axis k; n is the number of principal components retained in the model and  $r_{ij}$  is the error term. Twenty seven and twenty eight barley genotypes were evaluated under national varietal trials carried out by All India coordinated wheat and barley improve-

ISSN : 0974-9411 (Print), 2231-5209 (Online) All Rights Reserved © Applied and Natural Science Foundation www.jans.ansfoundation.org

ment programme centers. The experiments were conducted during cropping seasons 2012-13 and 2013-14 across 12 environments. The details of considered environments along with pedigrees of investigated genotypes are presented in tables 1 & 4 respectively. The field layout of trials considered randomized complete block design with four replications. All the cultural practices were carried out as per zone recommendations to harvest good yield. AMMI analysis was conducted using computer software Genstat version 17.1. (VSN International, 2014). In addition various AMMI estimates statistics were also calculated as follows:

AMMI Stability Value (ASV) is the distance from the coordinate point to the origin in a two-dimensional scatter graph of IPCA1 scores against IPCA2 scores in the AMMI model (Purchase *et al.*, 2000). The score of IP-CA1 contributes more to the GxE interaction sum of squares, a weighted value is calculated for each genotype and environment according to the relative contribution of IPCA1 to IPCA2 to the interaction SS as follows: AMMI Stability Value (ASV) =

## $\sqrt{\left[\frac{\text{SSIPCA1}}{\text{SSIPCA2}} * \text{IPCA1 score}\right]^2 + \text{IPCA2 score}^2}$

(ii)

where SSIPCA1 and SSIPCA2 are sum of squares by the IPCA1, IPCA2 respectively and the weight given to the IPCA1-value by dividing the IPCA1 sum of squares by the IPCA2 sum of squares. The larger absolute value the IPCA score confirms the more specific adaptation genotypes to certain environments. Smaller IPCA scores indicate a more stable genotype across environments. Similarly, IPCA2 score near zero revealed more stable, while large values indicated more responsive and less stable genotypes.

The AMMI distance statistic coefficient (D) (Zang *et al.*, 1998) was calculated as the distance of the interaction principal component (IPC) from the origin

AMMI Distance  $(D_i) = \sqrt{\sum_{i=1}^{m} \gamma_{i=i}^2}$  (i = 1,2,3,.. n) (iii) Genotypic stability index (GSI) defined by Farshadfar (2008) considering the rank of yield of genotypes across environments and rank of AMMI stability value. This index incorporate mean and stability index in a single criteria and calculated as:

GSI = RASV+RY (iv) where, RASV is the rank of AMMI stability value and RY is the rank of mean yield of genotypes (RY) across environments.

### **RESULTS AND DISCUSSION**

**AMMI analysis of variance:** The main effects of interactions, environments and genotypes were observed as highly significant at P < 0.01 (table 2). The GxE interaction effect explained 34.8% of the total variance. The multiplicative variance of the treatment sum of squares due to interaction was partitioned into the significant IP-CA1, IPCA2, IPCA3 and IPCA4; which explained 42.4, 18.3, 9.7 and 8.1% of the interaction sum of squares, respectively (Ntawuruhunga *et al.*,2001). The cumulative effects of first two interaction principal components was up to 60.7% of the interaction sum of squares.

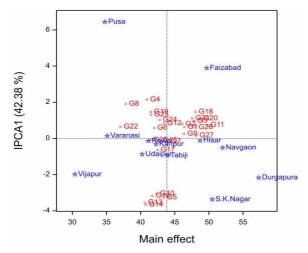
The second year of trial exhibited highly significant effects of interactions ,environments and genotypes The interaction effect explained to the tune of 42.3% of the total variance (table 5). The interaction effects was partitioned into significant IPCA1, IPCA2, IPCA3 and IPCA4; which explained 32.2, 20.3, 15.6 and 10.5% of the interaction sum of squares, respectively. The joined effects of first two components explained 52.5% of the interaction sum of squares.

**Average yield:** The mean yield of genotype during first year ranged from 49.8 to 37.1 q/ha with genotype PL871 recorded highest grain yield followed by RD2552 and PL872.Genotypes with lower yield were observed as DWRB109, UPB1035 and RD2853 (table3).

Second year of study observed the variation in yield from 48 to 36.4 q/ha among the tested genotypes. BH946 observed as highest yielder closely followed by RD2552 and HUB113 (table 6). Lower yielder genotypes were observed as RD2876, RD2877 and UPB1042.

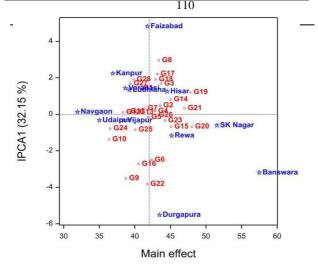
**IPCAs** (crossover and non-crossover interactions): IPCA 1 scores of 18 and 9 genotypes showed positive and negative values during the year 2012-13. Genotype G14(RD 2855) had large negative IPCA1 score and showed positive IPCA3 value (table 3). This disproportionate genotype response referred to as crossover GE interaction response. (Yan & Hunt, 2001). The genotypes with lower IPCA-1 scores would produce a lower absolute G×E interaction effect than those with higher absolute IPCA-1 scores and had less variable yields (more stable) across genotypes (Mohammadhi et al., 2007). Genotypes G5(RD 2786) and G7(NDB 1561) with yields greater than the overall mean and low IPCA-1 scores had a combination of high yield and stability performances. Genotypes G16(RD 2854) and G12 (KB 1204) showed positive and negative IPCA1 values for second year (table 6). Genotype G22(JB 278) has large negative IPCA1 score and positive IPCA3 value. Genotypes G6(BH 971) and G22(JB 278) with yields greater than the overall mean and low IPCA-1 scores had a desirable combination of high yield and stabile performance.

AMMI stability index (D): The index 'D' incorporates the scores of significant IPCA towards the interaction SS and the lower D values indicate high stability across the tested environments and vice versa (Zang *et al.*, 1988). The ranking of genotypes for the year 2012-13 in ascending order of D values were as G9 (1.18) = G15 (1.18) < G12 (1.36) < G11 (1.39) (table 3). Genotypes G22(DWRB 109) and G8(UPB 1035) with lowest yield also exhibited D values 2.51 and 3.62 respectively. Genotype G14(RD 2855) showed lower yield with and smallest negative IPCA-1 score (-3.65). Therefore, genotype RD2855 was recognized with stable yield of lowest magnitude.



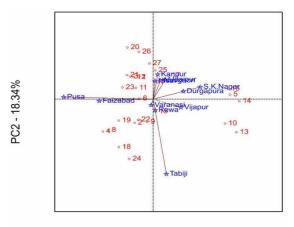
**Fig. 1.** First principal axis of interaction (PCA1) versus mean yield of genotypes Legends for figure (Genotypes depicted by red colour circles and environments by blue colour stars) (2012-13)

KB 1205 G11	210	NDB 1554	RD 2786	BH	NDB	UPB	BH
		1554	2786	0			
G11	<b>C10</b>		2700	971	1561	1035	972
	G12	G13	G14	G15	G16	G17	G18
PL	KB	RD	RD	JB	RD	JB	JYO
871	1204	2853	2855	274	2854	277	ΤI
G20	G21	G22	G23	G24	G25	G26	G27
RD	JB	DWR	UPB	DW	UPB	BH	PL
2552	278	B 109	1036		1034	902	872
8	371 320 RD	371         1204           G20         G21           RD         JB	371         1204         2853           G20         G21         G22           RD         JB         DWR	371         1204         2853         2855           320         G21         G22         G23           RD         JB         DWR         UPB	371         1204         2853         2855         274           320         G21         G22         G23         G24	371       1204       2853       2855       274       2854         G20       G21       G22       G23       G24       G25         RD       JB       DWR       UPB       DW       UPB         2552       278       B       109       1036       RB       1034	371       1204       2853       2855       274       2854       277         320       G21       G22       G23       G24       G25       G26         RD       JB       DWR       UPB       DW       UPB       BH         2552       278       B 109       1036       RB       1034       902



**Fig. 3.** First principal axis of interaction (PCA1) versus mean yield of genotypes Legends for figure (Genotypes depicted by red colour circles and environments by blue colour stars) (2013-14)

G1	G2	G3	G4	G5	G6	G7	<b>G8</b>	G9	G10
PL	KB	BH	NDB	RD	BH	NDB	UPB	BH	RD
751	1205	970	1554	2786	971	1561	1035	972	2852
G11	G12	G13	G14	G15	G16	G17	G18	G19	G20
PL	KB	RD	RD	JB	RD	JB	JYO	PL	BH
871	1204	2853	2855	274	2854	277	TI	873	946
G21	G22	G23	G24	G25	G26	G27	G28		
RD	JB	DWR	UPB	DWR	UPB	BH	PL		
2552	278	B 109	1036	B 110	1034	902	872		



PC1 - 42.38%

**Fig. 2.** AMMI biplot for PCA1 versus PCA2 Legends for figure (Genotypes depicted by red colour circles and environments by blue colour stars) (2012-13)

G1	G2	G3	G4	G5	G6	G7	<b>G8</b>	<b>G</b> 9
PL	KB	BH	NDB	RD	BH	NDB	UPB	BH
751	1205	970	1554	2786	971	1561	1035	972
G10	G11	G12	G13	G14	G15	G16	G17	G18
RD	PL	KB	RD	RD	JB 274	RD	JB	JY
2852	871	1204	2853	2855		2854	277	OTI
G19	G20	G21	G22	G23	G24	G25	G26	G27
PL	RD	JB	DWR	UPB	DWR	UPB	BH	PL
873	2552	278	B 109	1036	B 110	1034	902	872

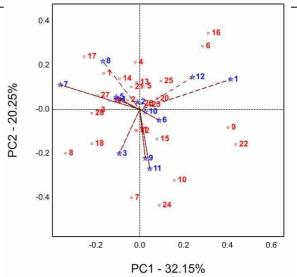


Fig. 4. IPCA1 versus IPCA2) Legends for figure (Genotypes depicted by red colour circles and environments by blue colour stars) (2013-14)

G1	G2	G3	G4	G5	<b>G6</b>	G7	<b>G8</b>	<b>G9</b>	G10
PL	KB	BH	NDB	RD	BH	NDB	UPB	BH	RD
751	1205	970	1554	2786	971	1561	1035	972	2852
G11	G12	G13	G14	G15	G16	G17	G18	G19	G20
PL	KB	RD	RD	JB 274	RD	JB	JYOT	PL	BH
871	1204	2853	2855		2854	277	Ι	873	946
G21	G22	G23	G24	G25	G26	G27	G28		
RD	JB	DWR	UPB	DWR	UPB	BH	PL		
2552	278	B 109	1036	B 110	1034	902	872		

R.P.S. Verma	et al. / J. Apj	l. & Nat	. <i>Sci</i> . 8	(3):	1295 -	1301	(2016)
--------------	-----------------	----------	------------------	------	--------	------	--------

Code	Genotype	Parentage	Code	Locations	Latitude	Longitude	Mean Sea Level (m)
G1	PL 751	K 226/PL226	E1	Hisar	29°10'N	75 °46 ' E	215.2
G2	KB 1205	K508/K745	E2	Tabiji	26°35'N	74°61' E	456.1
G3	BH 970	HBL 276/RD2683	E3	Durgapura	26°51 'N	75 °47 'E	390
G4	NDB 1554	NB-3/HUB 114	E4	Navgaon	18°70 'N	72°86' E	8.5
G5	RD 2786	RD2634/NDB1020//K425	E5	Pusa	25°98 'N	85°67' E	52.12
G6	BH 971	HBL 405/RD2683	E6	Varanasi	25 °20 ' N	83 °03 'E	75.5
<b>G7</b>	NDB 1561	30 <sup>th</sup> IBYT 929 (2008-09)	E7	Kanpur	26°29 ' N	80 °18 'E	125.9
<b>G8</b>	UPB 1035	LAKHAN/ (GIORIA-BAR/4/	E8	Faizabad	26°47'N	82°12 'E	113
		SOTOL//2762/BC-B/3/11012.2/)					
G9	BH 972	29 <sup>th</sup> EIBGN-22/BH 646	E9	Rewa	24 °31 ' N	81 °15 'E	365.7
G10	RD 2852	RD2035/BH550//GLORIA-BAR	E10	Vijapur	23°35 'N	72°55 'E	41.1
G11	PL 871	DWR47/K711	E11	Udaipur	24°34 ' N	70 °42 'E	582
G12	KB 1204	K409/RD2712	E12	SK Nagar	24°19 ' N	72 °19 'E	154.5
G13	RD 2853	RD2618/NDB1173//PETUNIA-1					
G14	RD 2855	RD2552/PL770//RD2685					
G15	JB 274	BH331/RD2501					
G16	RD 2854	RD2025/DL-88/RD2552//DL472					
G17	JB 277	PL419/ RD2501					
	JYOTI	K 12/C 251					
	PL 873	IBYT-LRA-M 08-09-7					
	RD 2552	RD2035/DL472					
-	JB 278	RD2503/K478					
		IBYT-HI-8 (10-11)					
G23	UPB 1036	JYOTI/(CABUYA/JAZMIN//					
		PETUNIA. 1)					
-	DWRB 110						
	UPB 1034	RD2624/DWR46					
	BH 902	BH495/RD2552					
G27	PL 872	DWR47/K711					

Table1 . Details of feed barley genotypes, parentage and environments (2012-13)

Table 2. AMMI analysis of barley genotypes over locations (2012-13).

Source of variation	Degree of freedom	Mean Sum of squares	Variance ratio	% TSS	% GxE
Treatments	323	463.9	26.73***	89.05	
Genotypes	26	558.2	32.16***	8.63	
Environments	11	6980.4	115.44***	45.64	
Block	36	60.5	3.48		
Interactions	286	204.6	11.79***	34.79	
IPCA 1	36	689.1	39.70		42.38
IPCA 2	34	315.7	18.19		18.34
IPCA 3	32	177.8	10.25		9.72
IPCA 4	30	157.3	9.06		8.06
Residuals	154	81.7	4.71		
Error	936	17.4			
Total	1295	129.9			

The second year of study ordered genotypes in ascending order of D values as G23 (1.32) < G2 (1.42) < G20 (1.47)<G21(1.63) (table 6). Genotypes G10(RD 2852) and G24(UPB 1036) with lowest yield also exhibited D values of 3.19 and 3.49 respectively. Genotype G22(JB 278) showed moderate high yield with and smallest negative IPCA-1 score (-3.65) along with 1.63 D value. RD2786 may be recommended with stable moderate yield.

**AMMI Stability Value (ASV):** Genotype with least ASV score judged as the stable one (Purchase *et al.,* 2000) accordingly G15(JB 274), followed by G7 (NDB 1561), G9 (BH 972), G6(BH 971) and G25 (UPB 1034) were the stable genotypes, while G14(RD

2855), G13(RD 2853) and G5(RD 2786) were unstable genotypes for first year of study (table 3).

Genotype G26(UPB 1034), followed by G23(DWRB 109), G11(PL 871) and G12(KB 1204) were observed as the stable genotypes during the year 2013-14, while genotypes G22(JB 278), G9(BH 972) and G16(RD 2854) were unstable (table 6).

**Genotype Selection Index (GSI):** Based on the least value of GSI, the desirable genotype satisfying the stability and high grain yield would be G11(PL 871), G27(PL 872) followed by G9(BH 972), G7(NDB 1561) (table 3) for first year.

During the year 2013-14, the least GSI value satisfied by G23(DWRB 109), G20(BH 946), G21(RD 2552)

R.P.S.	Verma et al.	J. Appl.	& Nat.	Sci. 8	8 (3):	1295 -	1301	(2016)
--------	--------------	----------	--------	--------	--------	--------	------	--------

<b>Table 3</b> : Recent AMMI estimates and ranking of genotypes(2012-13)	estimates and ranking of genotypes(2012-13).
--	--

Code	Genotype		R <sub>Gm</sub>	IPCA1	IPCA2	IPCA3	IPCA4	D	R <sub>D</sub>	ASV	R <sub>ASV</sub>	
1	PL 751	46.42	8	0.631	1.053	0.735	1.219	1.88	8	1.80	9	17
2	KB 1205	46.09	10	0.791	-1.151	0.116	1.282	1.90	9	2.16	11	21
3	BH 970	47.83	6	0.971	1.090	0.787	-0.040	1.66	7	2.49	13	19
<b>G4</b>	NDB 1554		23	2.142	-1.570	1.279	0.562	3.00	16	5.19	22	45
<b>35</b>	RD 2786	43.35	13	-3.271	0.221	-1.304	1.294	3.76	24	7.56	25	38
G6	BH 971	41.99	18	0.582	0.021	1.544	-1.260	2.08	10	1.35	4	22
<b>G7</b>	NDB 1561		11	-0.177	0.815	-1.203	-0.724	1.63	6	0.91	2	13
<b>G8</b>	UPB 1035		26	1.908	-1.506	-2.686	-0.092	3.62	22	4.66	21	47
G9	BH 972	46.36	9	0.251	-1.108	-0.191	0.257	1.18	1	1.25	3	12
G10	RD 2852	42.37	17	-3.058	-1.186	1.575	0.812	3.73	23	7.17	23	40
G11	PL 871 KB 1204	49.77 43.42	1 12	0.739 0.830	0.542	0.915 -0.158	0.498	1.39 1.36	4 3	1.79	8 12	9 24
G12 G13	RD 2853	43.42	25	-3.545	1.062 -1.611	0.156	0.129 0.582	3.94	3 27	2.19 8.35	26	24 51
G14	RD 2855 RD 2855	40.02	23 24	-3.667	-0.100	0.130	-0.630	3.94	26	8.33 8.48	20	51
G14 G15	JB 274	40.70	24 15	-0.111	-0.603	-0.515	-0.871	1.18	20	0.66	1	16
G16	RD 2854	42.77	19	-3.175	0.495	-0.921	0.527	3.38	21	7.36	24	43
G17	JB 277	41.74	19	-0.639	1.145	-0.921	-2.897	3.24	19	1.87	10	43 26
G18	JYOTI	48.03	4	1.464	-2.333	1.903	-0.149	3.35	20	4.11	20	20
G19	PL 873	41.48	21	1.466	-1.044	-2.085	1.416	3.10	17	3.54	20 17	38
G20	RD 2552	48.72	2	1.100	2.509	-0.902	2.469	3.80	25	3.57	18	20
G20 G21	JB 278	47.55	7	1.115	1.165	1.862	0.617	2.54	15	2.83	15	20
G22	DWRB 10		, 27	0.642	-0.999	-1.226	-1.839	2.54	13	1.79	7	34
G23	UPB 1036		20	1.311	0.566	0.161	0.055	1.44	5	3.08	16	36
G24	DWRB 11		14	1.020	-2.900	-0.230	-0.634	3.15	18	3.74	19	33
G25	UPB 1034		22	-0.089	1.397	-1.026	-1.385	2.22	11	1.41	5	27
G26	BH 902	48.00	5	0.609	2.298	-0.099	0.120	2.38	12	2.69	14	19
		40.14	2	0 1 10	1 724	1.297	-1.314	2.54	14	1.77	6	9
	PL 872	48.14	3	0.160	1.734	1.277	1.511	2.54	17	1.//	0	
G <b>27</b>		48.14 of feed barley						2.34	14	1.//	0	,
G27 Table							)13-14).	tude		ongitud		Mean Sea
G27 Table Code	4 . Details of <b>Varieties</b>	of feed barley Parentage	genotypes		and enviro	nments (20 Locatio	)13-14). ons Lati	tude	L	ongitud	e	Mean Sea Level (m)
G27 Table Code G1	<b>4</b> . Details of <b>Varieties</b> HUB 236	of feed barley Parentage DL88/22nd IF	genotypes 3YT15		and enviro E1	nments (20 <b>Locatio</b> Durgapu	)13-14). ons Lati ura 26°5	<b>tude</b> 51 'N	<b>L</b> 7:	<b>ongitud</b> 5 °47 ' E	e	Mean Sea Level (m) 390
G27 Table Code G1 G2	4 . Details of Varieties HUB 236 KB 1353	of feed barley Parentage DL88/22nd IF K508/RD267	genotypes 3YT15 6		and enviro E1 E2	nments (20 <b>Locatio</b> Durgapu Navgaoi	)13-14). <b>ms Lati</b> ura 26°5 n 18°7	<b>tude</b> 51 'N '0'N	<b>L</b> 7: 7:	ongitud 5 °47 ' E 2°86' E	e	Mean Sea Level (m) 390 8.5
G27 Table Code G1 G2 G3	4. Details of Varieties HUB 236 KB 1353 NDB 1580	of feed barley Parentage DL88/22nd IE K508/RD267/ NB3/HUB114	genotypes 3YT15 6 4		and enviro E1 E2 E3	nments (20 <b>Locatio</b> Durgapu Navgaon Hisar	)13-14). <b>ms Lati</b> ura 26°5 n 18°7 29°1	<b>tude</b> 51 'N '0'N 0'N	<b>L</b> 7: 7: 7:	ongitud 5 °47 ' E 2°86' E 5 %46 ' E	e	Mean Sea Level (m) 390 8.5 215.2
G27 Table Code G1 G2 G3 G4	4. Details of Varieties HUB 236 KB 1353 NDB 1580 BH 981	of feed barley Parentage DL88/22nd IE K508/RD267/ NB3/HUB114 RD2660/RD2	genotypes 3YT15 6 4		and enviro E1 E2 E3 E4	nments (20 <b>Locatio</b> Durgapu Navgaon Hisar Ludhian	013-14). <b>ms Lati</b> ura 26°5 n 18°7 29°1 ua 30°5	tude 51 'N 70'N 60'N 56 ' N	7: 7: 7: 7: 7:	ongitud 5 °47 ' E 2 °86' E 5 °46 ' E 5 °52 ' E	e	Mean Sea Level (m) 390 8.5 215.2 247
G27 Table Code G1 G2 G3 G4 G5	4 . Details of Varieties HUB 236 KB 1353 NDB 1580 BH 981 KB 1369	of feed barley Parentage DL88/22nd IE K508/RD267 NB3/HUB114 RD2660/RD2 Jaqriti/K169	genotypes 3YT15 6 4 683	s, parentage	and enviro E1 E2 E3 E4 E5	nments (20 Locatio Durgapu Navgaon Hisar Ludhian Varanas	013-14). ons Lati ura 26°5 n 18°7 29°1 na 30°5 i 25°5	tude 51 'N '0'N 0'N 56 ' N 20 ' N	7: 7: 7: 7: 7: 8:	ongitud 5 °47 ' E 2 °86' E 5 °46 ' E 5 °52 ' E 3 °03 ' E	e	Mean Sea Level (m) 390 8.5 215.2 247 75.5
G27 Table Code G1 G2 G3 G4 G5 G6	4 . Details of Varieties HUB 236 KB 1353 NDB 1580 BH 981 KB 1369 HUB 237	of feed barley Parentage DL88/22nd IE K508/RD267 NB3/HUB114 RD2660/RD2 Jaqriti/K169 EIBGNOT-18	genotypes 3YT15 6 4 683 3/RD250B	s, parentage	E1 E2 E3 E4 E5 E6	nments (20 Locatio Durgapu Navgao Hisar Ludhian Varanas Rewa	013-14). ons Lati ura 26°5 n 18°7 29°1 na 30°5 i 25° 24°2	tude 61 'N 0'N 66 ' N 20 ' N 31 ' N	7: 7: 7: 7: 8: 8	<b>.ongitud</b> 5 °47 ' E 2 °86' E 5 °46 ' E 5 °52 ' E 3 °03 ' E 1 °15 ' E	e	Mean Sea Level (m) 390 8.5 215.2 247 75.5 365.7
G27 Table Code G1 G2 G3 G4 G5 G6 G7	4 . Details of Varieties HUB 236 KB 1353 NDB 1580 BH 981 KB 1369 HUB 237 BH 982	of feed barley Parentage DL88/22nd IE K508/RD267 NB3/HUB114 RD2660/RD2 Jaqriti/K169	genotypes 3YT15 6 4 683 3/RD250B	s, parentage	E1 E2 E3 E4 E5 E6 E7	nments (20 Locatio Durgapu Navgaon Hisar Ludhian Varanas	013-14). ons Lati ura 26°5 n 18°7 29°1 na 30°5 i 25° 24°2	tude 51 'N '0'N 0'N 56 ' N 20 ' N	L 7: 7: 7: 7: 8: 8: 8	ongitud 5 °47 ' E 2 °86' E 5 °46 ' E 5 °52 ' E 3 °03 ' E 1 °15 ' E 2 °12 'E	e	Mean Sea Level (m) 390 8.5 215.2 247 75.5 365.7 113
G27 Table Code G1 G2 G3 G4 G5 G6 G7 G8	4 . Details of Varieties HUB 236 KB 1353 NDB 1580 BH 981 KB 1369 HUB 237 BH 982 BH 980	of feed barley Parentage DL88/22nd IE K508/RD267 NB3/HUB114 RD2660/RD2 Jaqriti/K169 EIBGNOT-18 '13" EMBSN- NBD1276/8H	genotypes 3YT15 6 4 683 3/RD250B 14/RD268 393	s, parentage	and enviro E1 E2 E3 E4 E5 E6 E7 E8	nments (20 Locatio Durgapu Navgao Hisar Ludhian Varanas Rewa Faizabao Kanpur	D13-14). ms Lati ura 26°5 n 18°7 29°1 a 30°5 i 25° 24° d 26°4 26°2	tude 61 'N 0'N 0'N 66 ' N 20 ' N 31 ' N 7 ° N 19 ' N	L 7: 7: 7: 8: 8: 8: 8: 8:	ongitud 5 °47 'E 2 °86'E 5 °46 'E 5 °52 'E 3 °03 'E 1 °45 'E 2 °12 'E 0 °18 'E	e	Mean Sea Level (m) 390 8.5 215.2 247 75.5 365.7 113 125.9
G27 Table Code G1 G2 G3 G4 G5 G6 G7 G8 G9	4 . Details of Varieties HUB 236 KB 1353 NDB 1580 BH 981 KB 1369 HUB 237 BH 982 BH 980 RD 2875	of feed barley Parentage DL88/22nd IE K508/RD267/ NB3/HUB114 RD2660/RD2 Jaqriti/K169 EIBGNOT-18 '13" EMBSN- NBD1276/8H RD2552/PL4	genotypes 3YT15 6 4 683 3/RD250B 14/RD268 393 19//RD250	s, parentage	and enviro E1 E2 E3 E4 E5 E6 E7 E8 E8 E9	nments (20 Locatio Durgapu Navgao Hisar Ludhian Varanas Rewa Faizabao Kanpur Vijapur	D13-14). ms Lati ura 26°5 n 18°7 29°1 aa 30°5 i 25° 24° 24° 26°2 23°3	tude 11 'N 10'N 10'N 16 ' N 20 ' N 20 ' N 17 °N 19 ' N 5 °N	<b>I</b> 7: 7: 7: 8: 8: 8: 8: 8: 7:	ongitud 5 ° 47 ' E 2 ° 86' E 5 ° 46 ' E 5 ° 52 ' E 3 ° 03 ' E 1 ° 15 ' E 2 ° 12 ' E 0 ° 18 ' E 2 ° 55 ' E	e	Mean Sea Level (m) 390 8.5 215.2 247 75.5 365.7 113 125.9 41.1
G27 Table Code G1 G2 G3 G4 G5 G6 G7 G8 G9	4 . Details of Varieties HUB 236 KB 1353 NDB 1580 BH 981 KB 1369 HUB 237 BH 982 BH 980	of feed barley Parentage DL88/22nd IE K508/RD267 NB3/HUB114 RD2660/RD2 Jaqriti/K169 EIBGNOT-18 '13" EMBSN- NBD1276/8H	genotypes 3YT15 6 4 683 3/RD250B 14/RD268 393 19//RD250	s, parentage	and enviro E1 E2 E3 E4 E5 E6 E7 E8 E9	nments (20 Locatio Durgapu Navgao Hisar Ludhian Varanas Rewa Faizabao Kanpur Vijapur	D13-14). ms Lati ura 26°5 n 18°7 29°1 aa 30°5 i 25° 24° 24° 26°2 23°3	tude 61 'N 0'N 0'N 66 ' N 20 ' N 31 ' N 7 ° N 19 ' N	<b>I</b> 7: 7: 7: 8: 8: 8: 8: 8: 7:	ongitud 5 °47 'E 2 °86'E 5 °46 'E 5 °52 'E 3 °03 'E 1 °45 'E 2 °12 'E 0 °18 'E	e	Mean Sea Level (m) 390 8.5 215.2 247 75.5 365.7 113 125.9
G27 Table Code G1 G2 G3 G4 G5 G6 G7 G8 G9 G10	4 . Details of Varieties HUB 236 KB 1353 NDB 1580 BH 981 KB 1369 HUB 237 BH 982 BH 980 RD 2875	of feed barley Parentage DL88/22nd IE K508/RD267/ NB3/HUB114 RD2660/RD2 Jaqriti/K169 EIBGNOT-18 '13" EMBSN- NBD1276/8H RD2552/PL4	genotypes 3YT15 6 4 683 3/RD250B 14/RD250 393 19//RD250 4CO/CHE	s, parentage 33 98 VRON-BAR	enviro E1 E2 E3 E4 E5 E6 E7 E8 E9 E10	nments (20 Locatio Durgapu Navgaon Hisar Ludhian Varanas Rewa Faizabaa Kanpur Vijapur Udaipur	D13-14). ms Lati ura 26°5 n 18°7 29°1 ua 30°5 i 25° 24° 26°4 26°2 23°3 ~ 24°3	tude 11 'N 10'N 10'N 16 ' N 20 ' N 20 ' N 17 °N 19 ' N 5 °N	L 7: 7: 7: 8: 8: 8: 8: 8: 7: 7:	ongitud 5 ° 47 ' E 2 ° 86' E 5 ° 46 ' E 5 ° 52 ' E 3 ° 03 ' E 1 ° 15 ' E 2 ° 12 ' E 0 ° 18 ' E 2 ° 55 ' E	e	Mean Sea Level (m) 390 8.5 215.2 247 75.5 365.7 113 125.9 41.1 582 154.52
G27 Table Code G1 G2 G3 G4 G5 G6 G7 G8 G9 G10 G11 G12	4 . Details of Varieties HUB 236 KB 1353 NDB 1580 BH 981 KB 1369 HUB 237 BH 982 BH 980 RD 2875 RD 2876 UPB 1040 UPB 1042	of feed barley Parentage DL88/22nd IE K508/RD267/ NB3/HUB114 RD2660/RD2 Jaqriti/K169 EIBGNOT-18 '13" EMBSN- NBD1276/8H RD2552/PL4 RD2660/PEN	genotypes 3YT15 6 4 683 3/RD250B 14/RD250 393 19//RD250 XCO/CHE 4-31 (EIB	s, parentage 33 38 VRON-BAR GN 2010-11	E1 E2 E3 E4 E5 E6 E7 E8 E9 . E10 -30) E11	nments (20 Locatio Durgapu Navgaon Hisar Ludhian Varanas Rewa Faizabao Kanpur Vijapur Udaipur	D13-14). <b>ms Lati</b> <b>I</b> ra 26°5 n 18°7 29°1 ia 30°5 i 25° 24° 26°4 26°2 23°3 · 24°3 ar 24°1	tude 11 'N 10'N 10'N 16 ' N 16 ' N 17 °N 17 °N 19 ' N 15 °N 14 ' N 9 ' N	L 7: 7: 7: 8: 8: 8: 8: 8: 7: 7: 7: 7: 7: 7: 7: 7: 7: 7: 7: 7: 7:	ongitud 5 ° 47 ' E 2 ° 86' E 5 ° 52 ' E 3 ° 03 ' E 1 ° 15 ' E 2 ° 12 ' E 0 ° 18 ' E 2 ° 55 ' E 0 ° 42 ' E	e	Mean Sea Level (m) 390 8.5 215.2 247 75.5 365.7 113 125.9 41.1 582
<b>G27</b> <b>Table</b> <b>Code</b> <b>G1</b> <b>G2</b> <b>G3</b> <b>G4</b> <b>G5</b> <b>G4</b> <b>G5</b> <b>G4</b> <b>G5</b> <b>G5</b> <b>G6</b> <b>G7</b> <b>G8</b> <b>G9</b> <b>G10</b> <b>G11</b> <b>G12</b>	4 . Details of Varieties HUB 236 KB 1353 NDB 1580 BH 981 KB 1369 HUB 237 BH 982 BH 980 RD 2875 RD 2876 UPB 1040	of feed barley Parentage DL88/22nd IE K508/RD267/ NB3/HUB114 RD2660/RD2 Jaqriti/K169 EIBGNOT-18 '13" EMBSN- NBD1276/8H RD2552/PL4 RD2660/PEN IBON-LRA-M	genotypes 3YT15 6 4 683 3/RD250B 14/RD250 393 19//RD250 XCO/CHE 4-31 (EIB	s, parentage 33 38 VRON-BAR GN 2010-11	E1 E2 E3 E4 E5 E6 E7 E8 E9 . E10 -30) E11	nments (20 Locatio Durgapu Navgaon Hisar Ludhian Varanas Rewa Faizabao Kanpur Vijapur Udaipur SK Nag	D13-14). <b>ms Lati</b> <b>I</b> ra 26°5 n 18°7 29°1 ia 30°5 i 25° 24° 26°4 26°2 23°3 · 24°3 ar 24°1	tude 11 'N 10'N 10'N 16 ' N 16 ' N 17 °N 17 °N 19 ' N 15 °N 14 ' N 9 ' N	L 7: 7: 7: 8: 8: 8: 8: 8: 7: 7: 7: 7: 7: 7: 7: 7: 7: 7: 7: 7: 7:	ongitud 5 ° 47 ' E 2 ° 86' E 5 ° 52 ' E 3 ° 03 ' E 2 ° 12 ' E 0 ° 18 ' E 2 ° 55 ' E 0 ° 42 ' E 2 ° 19 ' E	e	Mean Sea Level (m) 390 8.5 215.2 247 75.5 365.7 113 125.9 41.1 582 154.52
<b>G27</b> <b>Table</b> <b>Code</b> <b>G1</b> <b>G2</b> <b>G3</b> <b>G4</b> <b>G5</b> <b>G4</b> <b>G5</b> <b>G4</b> <b>G5</b> <b>G7</b> <b>G7</b> <b>G1</b> <b>G11</b> <b>G12</b> <b>G13</b>	4 . Details of Varieties HUB 236 KB 1353 NDB 1580 BH 981 KB 1369 HUB 237 BH 982 BH 980 RD 2875 RD 2876 UPB 1040 UPB 1042	of feed barley Parentage DL88/22nd IE K508/RD267/ NB3/HUB114 RD2660/RD2 Jaqriti/K169 EIBGNOT-18 '13" EMBSN- NBD1276/8H RD2552/PL4 RD2660/PEN IBON-LRA-M INBYT-LRA-	genotypes 3YT15 6 4 683 3/RD250B 14/RD250 393 19//RD250 JCO/CHE 4-31 (EIB -M-17 (EI	s, parentage 33 38 VRON-BAR GN 2010-11	E1 E2 E3 E4 E5 E6 E7 E8 E9 . E10 -30) E11	nments (20 Locatio Durgapu Navgaon Hisar Ludhian Varanas Rewa Faizabao Kanpur Vijapur Udaipur SK Nag	D13-14). <b>ms Lati</b> <b>I</b> ra 26°5 n 18°7 29°1 ia 30°5 i 25° 24° 26°4 26°2 23°3 · 24°3 ar 24°1	tude 11 'N 10'N 10'N 16 ' N 16 ' N 17 °N 17 °N 19 ' N 15 °N 14 ' N 9 ' N	L 7: 7: 7: 8: 8: 8: 8: 8: 7: 7: 7: 7: 7: 7: 7: 7: 7: 7: 7: 7: 7:	ongitud 5 ° 47 ' E 2 ° 86' E 5 ° 52 ' E 3 ° 03 ' E 2 ° 12 ' E 0 ° 18 ' E 2 ° 55 ' E 0 ° 42 ' E 2 ° 19 ' E	e	Mean Sea Level (m) 390 8.5 215.2 247 75.5 365.7 113 125.9 41.1 582 154.52
G27 Table Code G1 G2 G3 G4 G5 G6 G7 G8 G7 G8 G9 G10 G11 G12 G13 G14	4 . Details of Varieties HUB 236 KB 1353 NDB 1580 BH 981 KB 1369 HUB 237 BH 982 BH 980 RD 2875 RD 2876 UPB 1040 UPB 1042 JB 291	of feed barley Parentage DL88/22nd IE K508/RD267/ NB3/HUB114 RD2660/RD2 Jaqriti/K169 EIBGNOT-18 '13" EMBSN- NBD1276/8H RD2552/PL4 RD2660/PEA- IBON-LRA-M INBYT-LRA- DL88/K633	genotypes 3YT15 6 4 683 3/RD250B 14/RD268 393 19//RD250 303 19//RD250 4/CO/CHE 4-31 (EIB -M-17 (EI	s, parentage 33 38 VRON-BAR GN 2010-11	E1 E2 E3 E4 E5 E6 E7 E8 E9 . E10 -30) E11	nments (20 Locatio Durgapu Navgaon Hisar Ludhian Varanas Rewa Faizabao Kanpur Vijapur Udaipur SK Nag	D13-14). <b>ms Lati</b> <b>I</b> ra 26°5 n 18°7 29°1 ia 30°5 i 25° 24° 26°4 26°2 23°3 · 24°3 ar 24°1	tude 11 'N 10'N 10'N 16 ' N 16 ' N 17 °N 17 °N 19 ' N 15 °N 14 ' N 9 ' N	L 7: 7: 7: 8: 8: 8: 8: 8: 7: 7: 7: 7: 7: 7: 7: 7: 7: 7: 7: 7: 7:	ongitud 5 ° 47 ' E 2 ° 86' E 5 ° 52 ' E 3 ° 03 ' E 2 ° 12 ' E 0 ° 18 ' E 2 ° 55 ' E 0 ° 42 ' E 2 ° 19 ' E	e	Mean Sea Level (m) 390 8.5 215.2 247 75.5 365.7 113 125.9 41.1 582 154.52
<b>327</b> <b>Table</b> <b>Code</b> <b>G1</b> <b>G2</b> <b>G3</b> <b>G4</b> <b>G5</b> <b>G4</b> <b>G5</b> <b>G6</b> <b>G7</b> <b>G8</b> <b>G9</b> <b>G10</b> <b>G11</b> <b>G12</b> <b>G13</b> <b>G14</b> <b>G15</b> <b>G16</b> <b>G17</b> <b>G17</b> <b>G17</b> <b>G17</b> <b>G17</b> <b>G17</b> <b>G17</b> <b>G17</b> <b>G17</b> <b>G17</b> <b>G17</b> <b>G17</b> <b>G17</b> <b>G17</b> <b>G17</b> <b>G17</b> <b>G17</b> <b>G17</b> <b>G17</b> <b>G17</b> <b>G17</b> <b>G17</b> <b>G17</b> <b>G17</b> <b>G17</b> <b>G17</b> <b>G17</b> <b>G17</b> <b>G17</b> <b>G17</b> <b>G17</b> <b>G17</b> <b>G17</b> <b>G17</b> <b>G17</b> <b>G17</b> <b>G17</b> <b>G17</b> <b>G17</b> <b>G17</b> <b>G17</b> <b>G17</b> <b>G17</b> <b>G17</b> <b>G17</b> <b>G17</b> <b>G17</b> <b>G17</b> <b>G17</b> <b>G17</b> <b>G17</b> <b>G17</b> <b>G17</b> <b>G17</b> <b>G17</b> <b>G17</b> <b>G17</b> <b>G17</b> <b>G17</b> <b>G17</b> <b>G11</b> <b>G11</b> <b>G11</b> <b>G11</b> <b>G11</b> <b>G11</b> <b>G11</b> <b>G11</b> <b>G11</b> <b>G11</b> <b>G11</b> <b>G11</b> <b>G11</b> <b>G11</b> <b>G11</b> <b>G11</b> <b>G11</b> <b>G11</b> <b>G11</b> <b>G11</b> <b>G11</b> <b>G11</b> <b>G11</b> <b>G11</b> <b>G11</b> <b>G11</b> <b>G11</b> <b>G11</b> <b>G11</b> <b>G11</b> <b>G11</b> <b>G11</b> <b>G11</b> <b>G11</b> <b>G11</b> <b>G11</b> <b>G11</b> <b>G11</b> <b>G11</b> <b>G11</b> <b>G11</b> <b>G11</b> <b>G11</b> <b>G11</b> <b>G11</b> <b>G11</b> <b>G11</b> <b>G11</b> <b>G11</b> <b>G11</b> <b>G11</b> <b>G11</b> <b>G11</b> <b>G11</b> <b>G11</b> <b>G11</b> <b>G11</b> <b>G11</b> <b>G11</b> <b>G11</b> <b>G11</b> <b>G11</b> <b>G11</b> <b>G11</b> <b>G11</b> <b>G11</b> <b>G11</b> <b>G11</b> <b>G11</b> <b>G11</b> <b>G11</b> <b>G11</b> <b>G11</b> <b>G11</b> <b>G11</b> <b>G11</b> <b>G11</b> <b>G11</b> <b>G11</b> <b>G11</b> <b>G11</b> <b>G11</b> <b>G11</b> <b>G11</b> <b>G11</b> <b>G11</b> <b>G11</b> <b>G11</b> <b>G11</b> <b>G11</b> <b>G11</b> <b>G11</b> <b>G11</b> <b>G11</b> <b>G11</b> <b>G11</b> <b>G11</b> <b>G11</b> <b>G11</b> <b>G11</b> <b>G11</b> <b>G11</b> <b>G11</b> <b>G11</b> <b>G11</b> <b>G11</b> <b>G11</b> <b>G11</b> <b>G11</b> <b>G11</b> <b>G11</b> <b>G11</b> <b>G11</b> <b>G11</b> <b>G11</b> <b>G11</b> <b>G11</b> <b>G11</b> <b>G11</b> <b>G11</b> <b>G11</b> <b>G11</b> <b>G11</b> <b>G11</b> <b>G11</b> <b>G11</b> <b>G11</b> <b>G11</b> <b>G11</b> <b>G11</b> <b>G11</b> <b>G11</b> <b>G11</b> <b>G11</b> <b>G11</b> <b>G11</b> <b>G11</b> <b>G11</b> <b>G11</b> <b>G11</b> <b>G11</b> <b>G11</b> <b>G11</b> <b>G11</b> <b>G11</b> <b>G11</b> <b>G11</b> <b>G11</b> <b>G11</b> <b>G11</b> <b>G11</b> <b>G11</b> <b>G11</b> <b>G11</b> <b>G11</b> <b>G11</b> <b>G11</b> <b>G11</b> <b>G11</b> <b>G11</b> <b>G11</b> <b>G11</b> <b>G11</b> <b>G11</b> <b>G11</b> <b>G11</b> <b>G11</b> <b>G11</b> <b>G11</b> <b>G11</b> <b>G11</b> <b>G11</b> <b>G11</b> <b>G11</b> <b>G11</b> <b>G11</b> <b>G11</b> <b>G11</b> <b>G11</b> <b>G11</b> <b>G11</b> <b>G11</b> <b>G11</b> <b>G11</b> <b>G11</b> <b>G11</b> <b>G11</b> <b>G11</b> <b>G11</b> <b>G11</b> <b>G11</b> <b>G11</b> <b>G11</b> <b>G11</b> <b>G11</b> <b>G11</b> <b>G11</b> <b>G11</b> <b>G11</b> <b>G11</b> <b>G11</b> <b>G11</b> <b>G11</b> <b>G11</b> <b>G11</b> <b>G11</b> <b>G11</b> <b>G11</b> <b>G11</b> <b>G11</b> <b>G11</b> <b>G11</b> <b>G1</b>	4 . Details of Varieties HUB 236 KB 1353 NDB 1580 BH 981 KB 1369 HUB 237 BH 982 BH 980 RD 2875 RD 2876 UPB 1040 UPB 1042 JB 291 PL 880 BH 902	of feed barley Parentage DL88/22nd IE K508/RD267/ NB3/HUB114 RD2660/RD2 Jaqriti/K169 EIBGNOT-18 '13" EMBSN- NBD1276/8H RD2552/PL4 RD266O/PEN IBON-LRA-M INBYT-LRA- DL88/K633 PL426/BC477 BH495/RD25	genotypes 3YT15 6 4 683 3/RD250B 14/RD268 393 19//RD250 303 19//RD250 4/CO/CHE 4-31 (EIB -M-17 (EI	s, parentage 33 38 VRON-BAR GN 2010-11	E1 E2 E3 E4 E5 E6 E7 E8 E9 . E10 -30) E11	nments (20 Locatio Durgapu Navgaon Hisar Ludhian Varanas Rewa Faizabao Kanpur Vijapur Udaipur SK Nag	D13-14). <b>ms Lati</b> <b>I</b> ra 26°5 n 18°7 29°1 ia 30°5 i 25° 24° 26°4 26°2 23°3 · 24°3 ar 24°1	tude 11 'N 10'N 10'N 16 ' N 16 ' N 17 °N 17 °N 19 ' N 15 °N 14 ' N 9 ' N	L 7: 7: 7: 8: 8: 8: 8: 8: 7: 7: 7: 7: 7: 7: 7: 7: 7: 7: 7: 7: 7:	ongitud 5 ° 47 ' E 2 ° 86' E 5 ° 52 ' E 3 ° 03 ' E 2 ° 12 ' E 0 ° 18 ' E 2 ° 55 ' E 0 ° 42 ' E 2 ° 19 ' E	e	Mean Sea Level (m) 390 8.5 215.2 247 75.5 365.7 113 125.9 41.1 582 154.52
327 Table Code 31 32 33 34 35 36 37 38 39 310 311 312 313 314 315 316	4 . Details of Varieties HUB 236 KB 1353 NDB 1580 BH 981 KB 1369 HUB 237 BH 982 BH 980 RD 2875 RD 2876 UPB 1040 UPB 1042 JB 291 PL 880 BH 902 PL 881	of feed barley <b>Parentage</b> DL88/22nd IE K508/RD267/ NB3/HUB114 RD2660/RD2 Jaqriti/K169 EIBGNOT-18 '13" EMBSN- NBD1276/8H RD2552/PL4 RD266O/PEN IBON-LRA-M INBYT-LRA- DL88/K633 PL426/BC473 BH495/RD25 PL426/K537	genotypes 3YT15 6 4 683 3/RD250B 14/RD268 393 19//RD250 303 19//RD250 4/CO/CHE 4-31 (EIB -M-17 (EI	s, parentage 33 38 VRON-BAR GN 2010-11	E1 E2 E3 E4 E5 E6 E7 E8 E9 . E10 -30) E11	nments (20 Locatio Durgapu Navgaon Hisar Ludhian Varanas Rewa Faizabao Kanpur Vijapur Udaipur SK Nag	D13-14). <b>ms Lati</b> <b>I</b> ra 26°5 n 18°7 29°1 ia 30°5 i 25° 24° 26°4 26°2 23°3 · 24°3 ar 24°1	tude 11 'N 10'N 10'N 16 ' N 16 ' N 17 °N 17 °N 19 ' N 15 °N 14 ' N 9 ' N	L 7: 7: 7: 8: 8: 8: 8: 8: 7: 7: 7: 7: 7: 7: 7: 7: 7: 7: 7: 7: 7:	ongitud 5 ° 47 ' E 2 ° 86' E 5 ° 52 ' E 3 ° 03 ' E 2 ° 12 ' E 0 ° 18 ' E 2 ° 55 ' E 0 ° 42 ' E 2 ° 19 ' E	e	Mean Sea Level (m) 390 8.5 215.2 247 75.5 365.7 113 125.9 41.1 582 154.52
<b>327</b> <b>Table</b> <b>Code</b> <b>31</b> <b>32</b> <b>33</b> <b>34</b> <b>35</b> <b>34</b> <b>35</b> <b>35</b> <b>36</b> <b>37</b> <b>36</b> <b>37</b> <b>37</b> <b>37</b> <b>37</b> <b>37</b> <b>37</b> <b>37</b> <b>37</b> <b>37</b> <b>37</b> <b>37</b> <b>37</b> <b>37</b> <b>37</b> <b>37</b> <b>37</b> <b>37</b> <b>37</b> <b>37</b> <b>37</b> <b>37</b> <b>37</b> <b>37</b> <b>37</b> <b>37</b> <b>37</b> <b>37</b> <b>37</b> <b>37</b> <b>37</b> <b>37</b> <b>37</b> <b>37</b> <b>37</b> <b>37</b> <b>37</b> <b>37</b> <b>37</b> <b>37</b> <b>37</b> <b>37</b> <b>37</b> <b>37</b> <b>37</b> <b>37</b> <b>37</b> <b>37</b> <b>37</b> <b>37</b> <b>37</b> <b>37</b> <b>37</b> <b>37</b> <b>37</b> <b>37</b> <b>37</b> <b>37</b> <b>37</b> <b>37</b> <b>37</b> <b>37</b> <b>37</b> <b>37</b> <b>37</b> <b>37</b> <b>37</b> <b>37</b> <b>37</b> <b>37</b> <b>37</b> <b>37</b> <b>37</b> <b>37</b> <b>37</b> <b>37</b> <b>37</b> <b>37</b> <b>37</b> <b>37</b> <b>37</b> <b>37</b> <b>37</b> <b>37</b> <b>37</b> <b>37</b> <b>37</b> <b>37</b> <b>37</b> <b>37</b> <b>37</b> <b>37</b> <b>37</b> <b>37</b> <b>37</b> <b>37</b> <b>37</b> <b>37</b> <b>37</b> <b>37</b> <b>37</b> <b>37</b> <b>37</b> <b>37</b> <b>37</b> <b>37</b> <b>37</b> <b>37</b> <b>37</b> <b>37</b> <b>37</b> <b>37</b> <b>37</b> <b>37</b> <b>37</b> <b>37</b> <b>37</b> <b>37</b> <b>37</b> <b>37</b> <b>37</b> <b>37</b> <b>37</b> <b>37</b> <b>37</b> <b>37</b> <b>37</b> <b>37</b> <b>37</b> <b>37</b> <b>37</b> <b>37</b> <b>37</b> <b>37</b> <b>37</b> <b>37</b> <b>37</b> <b>37</b> <b>37</b> <b>37</b> <b>37</b> <b>37</b> <b>37</b> <b>37</b> <b>37</b> <b>37</b> <b>37</b> <b>37</b> <b>37</b> <b>37</b> <b>37</b> <b>37</b> <b>37</b> <b>37</b> <b>37</b> <b>37</b> <b>37</b> <b>37</b> <b>37</b> <b>37</b> <b>37</b> <b>37</b> <b>37</b> <b>37</b> <b>37</b> <b>37</b> <b>37</b> <b>37</b> <b>37</b> <b>37</b> <b>37</b> <b>37</b> <b>37</b> <b>37</b> <b>37</b> <b>37</b> <b>37</b> <b>37</b> <b>37</b> <b>37</b> <b>37</b> <b>37</b> <b>37</b> <b>37</b> <b>37</b> <b>37</b> <b>37</b> <b>37</b> <b>37</b> <b>37</b> <b>37</b> <b>37</b> <b>37</b> <b>37</b> <b>37</b> <b>37</b> <b>37</b> <b>37</b> <b>37</b> <b>37</b> <b>37</b> <b>37</b> <b>37</b> <b>37</b> <b>37</b> <b>37</b> <b>37</b> <b>37</b> <b>37</b> <b>37</b> <b>37</b> <b>37</b> <b>37</b> <b>37</b> <b>37</b> <b>37</b> <b>37</b> <b>37</b> <b>37</b> <b>37</b> <b>37</b> <b>37</b> <b>37</b> <b>37</b> <b>37</b> <b>37</b> <b>37</b> <b>37</b> <b>37</b> <b>37</b> <b>37</b> <b>37</b> <b>37</b> <b>37</b> <b>37</b> <b>37</b> <b>37</b> <b>37</b> <b>37</b> <b>37</b> <b>37</b> <b>37</b> <b>37</b> <b>37</b> <b>37</b> <b>37</b> <b>37</b> <b>37</b> <b>37</b> <b>37</b> <b>37</b> <b>37</b> <b>37</b> <b>37</b> <b>37</b> <b>37</b> <b>37</b> <b>37</b> <b>37</b> <b>37</b> <b>37</b> <b>37</b> <b>37</b> <b>37</b> <b>37</b> <b>37</b> <b>37</b> <b>37</b> <b>37</b> <b>37</b> <b>37</b> <b>37</b> <b>37</b> <b>37</b> <b>37</b> <b>37</b> <b>37</b> <b>37</b> <b>37</b> <b>37</b> <b>37</b> <b>37</b> <b>37</b> <b>37</b> <b>37</b> <b>37</b> <b>37</b> <b>37</b> <b>37</b> <b>37</b> <b>37</b> <b>37</b> <b>37</b> <b>37</b> <b>37</b> <b>37</b> <b>37</b> <b>37</b> <b>37</b> <b>37</b> <b>37</b> <b>37</b> <b>37</b> <b>37</b> <b>37</b> <b>37</b> <b>37</b> <b>37</b> <b>37</b> <b>37</b> <b>37</b> <b>37</b> <b>37</b> <b>37</b> <b>37</b> <b>37</b> <b>37</b> <b>37</b> <b>37</b> <b>37</b> <b>37</b> <b>37</b> <b>37</b> <b>37</b> <b>37</b> <b>37</b> <b>37</b>	4 . Details of Varieties HUB 236 KB 1353 NDB 1580 BH 981 KB 1369 HUB 237 BH 982 BH 980 RD 2875 RD 2876 UPB 1040 UPB 1042 JB 291 PL 880 BH 902 PL 881 JYOTI	of feed barley <b>Parentage</b> DL88/22nd IE K508/RD267/ NB3/HUB114 RD2660/RD2 Jaqriti/K169 EIBGNOT-18 '13" EMBSN- NBD1276/8H RD2552/PL4 RD2660/PEN IBON-LRA-M INBYT-LRA-M INBYT-LRA-M DL88/K633 PL426/BC473 BH495/RD25 PL426/K537 K 12/C 251	genotypes 3YT15 6 4 683 3/RD250B 14/RD268 393 19//RD250 303 19//RD250 4/CO/CHE 4-31 (EIB -M-17 (EI	s, parentage 33 38 VRON-BAR GN 2010-11	E1 E2 E3 E4 E5 E6 E7 E8 E9 . E10 -30) E11	nments (20 Locatio Durgapu Navgaon Hisar Ludhian Varanas Rewa Faizabao Kanpur Vijapur Udaipur SK Nag	D13-14). <b>ms Lati</b> Ira 26°5 n 18°7 29°1 Ia 30°5 i 25° 24° 26°4 26°2 23°3 - 24°3 ar 24°1	tude 11 'N 10'N 10'N 16 ' N 16 ' N 17 °N 17 °N 19 ' N 15 °N 14 ' N 9 ' N	L 7: 7: 7: 8: 8: 8: 8: 8: 7: 7: 7: 7: 7: 7: 7: 7: 7: 7: 7: 7: 7:	ongitud 5 ° 47 ' E 2 ° 86' E 5 ° 52 ' E 3 ° 03 ' E 2 ° 12 ' E 0 ° 18 ' E 2 ° 55 ' E 0 ° 42 ' E 2 ° 19 ' E	e	Mean Sea Level (m) 390 8.5 215.2 247 75.5 365.7 113 125.9 41.1 582 154.52
<b>527</b> <b>Fable</b> <b>Code</b> <b>31</b> <b>52</b> <b>33</b> <b>34</b> <b>35</b> <b>36</b> <b>37</b> <b>38</b> <b>39</b> <b>310</b> <b>311</b> <b>312</b> <b>313</b> <b>314</b> <b>315</b> <b>316</b> <b>317</b> <b>318</b> <b>320</b> <b>31</b> <b>321</b> <b>321</b> <b>322</b> <b>33</b> <b>34</b> <b>35</b> <b>36</b> <b>37</b> <b>38</b> <b>39</b> <b>310</b> <b>311</b> <b>311</b> <b>312</b> <b>311</b> <b>312</b> <b>313</b> <b>314</b> <b>311</b> <b>311</b> <b>311</b> <b>311</b> <b>311</b> <b>311</b> <b>311</b> <b>311</b> <b>311</b> <b>311</b> <b>311</b> <b>311</b> <b>311</b> <b>311</b> <b>311</b> <b>311</b> <b>311</b> <b>311</b> <b>311</b> <b>311</b> <b>311</b> <b>311</b> <b>311</b> <b>311</b> <b>311</b> <b>311</b> <b>311</b> <b>311</b> <b>311</b> <b>311</b> <b>311</b> <b>311</b> <b>311</b> <b>311</b> <b>311</b> <b>311</b> <b>311</b> <b>311</b> <b>311</b> <b>311</b> <b>311</b> <b>311</b> <b>311</b> <b>311</b> <b>311</b> <b>311</b> <b>311</b> <b>311</b> <b>311</b> <b>311</b> <b>311</b> <b>311</b> <b>311</b> <b>311</b> <b>311</b> <b>311</b> <b>311</b> <b>311</b> <b>311</b> <b>311</b> <b>311</b> <b>311</b> <b>311</b> <b>311</b> <b>311</b> <b>311</b> <b>311</b> <b>311</b> <b>311</b> <b>311</b> <b>311</b> <b>311</b> <b>311</b> <b>311</b> <b>311</b> <b>311</b> <b>311</b> <b>311</b> <b>311</b> <b>311</b> <b>311</b> <b>311</b> <b>311</b> <b>311</b> <b>311</b> <b>311</b> <b>311</b> <b>311</b> <b>311</b> <b>311</b> <b>311</b> <b>311</b> <b>311</b> <b>311</b> <b>311</b> <b>311</b> <b>311</b> <b>311</b> <b>311</b> <b>311</b> <b>311</b> <b>311</b> <b>311</b> <b>311</b> <b>311</b> <b>311</b> <b>311</b> <b>311</b> <b>311</b> <b>311</b> <b>311</b> <b>311</b> <b>311</b> <b>311</b> <b>311</b> <b>311</b> <b>311</b> <b>311</b> <b>311</b> <b>311</b> <b>311</b> <b>311</b> <b>311</b> <b>311</b> <b>311</b> <b>311</b> <b>311</b> <b>311</b> <b>311</b> <b>311</b> <b>311</b> <b>311</b> <b>311</b> <b>311</b> <b>311</b> <b>311</b> <b>311</b> <b>311</b> <b>311</b> <b>311</b> <b>311</b> <b>311</b> <b>311</b> <b>311</b> <b>311</b> <b>311</b> <b>311</b> <b>311</b> <b>311</b> <b>311</b> <b>311</b> <b>311</b> <b>311</b> <b>311</b> <b>311</b> <b>311</b> <b>311</b> <b>311</b> <b>311</b> <b>311</b> <b>311</b> <b>311</b> <b>311</b> <b>311</b> <b>311</b> <b>311</b> <b>311</b> <b>311</b> <b>311</b> <b>311</b> <b>311</b> <b>311</b> <b>311</b> <b>311</b> <b>311</b> <b>311</b> <b>311</b> <b>311</b> <b>311</b> <b>311</b> <b>311</b> <b>311</b> <b>311</b> <b>311</b> <b>311</b> <b>311</b> <b>311</b> <b>311</b> <b>311</b> <b>311</b> <b>311</b> <b>311</b> <b>311</b> <b>311</b> <b>311</b> <b>311</b> <b>311</b> <b>311</b> <b>311</b> <b>311</b> <b>311</b> <b>311</b> <b>311</b> <b>311</b> <b>311</b> <b>311</b> <b>311</b> <b>311</b> <b>311</b> <b>311</b> <b>311</b> <b>311</b> <b>311</b> <b>311</b> <b>311</b> <b>311</b> <b>311</b> <b>311</b> <b>311</b> <b>311</b> <b>311</b> <b>311</b> <b>311</b> <b>311</b> <b>311</b> <b>311</b> <b>311</b> <b>311</b> <b>311</b> <b>311</b> <b>311</b> <b>311</b> <b>311</b> <b>311</b> <b>311</b> <b>311</b> <b>311</b> <b>311</b> <b>311</b> <b>311</b> <b>311</b> <b>311</b> <b>311</b> <b>311</b> <b>311</b> <b>311</b> <b>311</b> <b>311</b> <b>311</b> <b>311</b> <b>311</b> <b>311</b> <b>311</b> <b>3</b>	4 . Details of Varieties HUB 236 KB 1353 NDB 1580 BH 981 KB 1369 HUB 237 BH 982 BH 980 RD 2875 RD 2875 RD 2876 UPB 1040 UPB 1042 JB 291 PL 880 BH 902 PL 881 JYOTI PL 751	of feed barley <b>Parentage</b> DL88/22nd IE K508/RD267/ NB3/HUB114 RD2660/RD2 Jaqriti/K169 EIBGNOT-18 '13" EMBSN- NBD1276/8H RD2552/PL4 RD2660/PEN IBON-LRA-M INBYT-LRA- DL88/K633 PL426/BC473 BH495/RD25 PL426/K537 K 12/C 251 K226/PL226	genotypes 3YT15 6 4 683 3/RD250B 14/RD250 393 19//RD250 JCO/CHE 4-31 (EIB -M-17 (EI 3 52	s, parentage 33 38 VRON-BAR GN 2010-11	E1 E2 E3 E4 E5 E6 E7 E8 E9 . E10 -30) E11	nments (20 Locatio Durgapu Navgaon Hisar Ludhian Varanas Rewa Faizabao Kanpur Vijapur Udaipur SK Nag	D13-14). <b>ms Lati</b> Ira 26°5 n 18°7 29°1 Ia 30°5 i 25° 24° 26°4 26°2 23°3 - 24°3 ar 24°1	tude 11 'N 10'N 10'N 16 ' N 16 ' N 17 °N 17 °N 19 ' N 15 °N 14 ' N 9 ' N	L 7: 7: 7: 8: 8: 8: 8: 8: 7: 7: 7: 7: 7: 7: 7: 7: 7: 7: 7: 7: 7:	ongitud 5 ° 47 ' E 2 ° 86' E 5 ° 52 ' E 3 ° 03 ' E 2 ° 12 ' E 0 ° 18 ' E 2 ° 55 ' E 0 ° 42 ' E 2 ° 19 ' E	e	Mean Sea Level (m) 390 8.5 215.2 247 75.5 365.7 113 125.9 41.1 582 154.52
<b>527</b> <b>Fable</b> <b>Code</b> <b>31</b> <b>32</b> <b>33</b> <b>34</b> <b>35</b> <b>36</b> <b>37</b> <b>38</b> <b>39</b> <b>310</b> <b>311</b> <b>312</b> <b>313</b> <b>314</b> <b>315</b> <b>316</b> <b>317</b> <b>318</b> <b>319</b> <b>320</b> <b>321</b> <b>321</b> <b>322</b> <b>332</b> <b>341</b> <b>352</b> <b>353</b> <b>364</b> <b>355</b> <b>366</b> <b>377</b> <b>388</b> <b>399</b> <b>310</b> <b>311</b> <b>312</b> <b>313</b> <b>314</b> <b>315</b> <b>316</b> <b>317</b> <b>316</b> <b>317</b> <b>318</b> <b>319</b> <b>319</b> <b>310</b> <b>311</b> <b>311</b> <b>311</b> <b>312</b> <b>313</b> <b>314</b> <b>315</b> <b>316</b> <b>317</b> <b>318</b> <b>317</b> <b>318</b> <b>319</b> <b>319</b> <b>310</b> <b>311</b> <b>311</b> <b>311</b> <b>311</b> <b>311</b> <b>311</b> <b>311</b> <b>311</b> <b>311</b> <b>311</b> <b>311</b> <b>311</b> <b>311</b> <b>311</b> <b>311</b> <b>311</b> <b>311</b> <b>311</b> <b>311</b> <b>311</b> <b>311</b> <b>311</b> <b>311</b> <b>311</b> <b>311</b> <b>311</b> <b>311</b> <b>311</b> <b>311</b> <b>311</b> <b>311</b> <b>311</b> <b>311</b> <b>311</b> <b>311</b> <b>311</b> <b>311</b> <b>311</b> <b>311</b> <b>311</b> <b>311</b> <b>311</b> <b>311</b> <b>311</b> <b>311</b> <b>311</b> <b>311</b> <b>311</b> <b>311</b> <b>311</b> <b>311</b> <b>311</b> <b>311</b> <b>311</b> <b>311</b> <b>311</b> <b>311</b> <b>311</b> <b>311</b> <b>311</b> <b>311</b> <b>311</b> <b>311</b> <b>311</b> <b>311</b> <b>311</b> <b>311</b> <b>311</b> <b>311</b> <b>311</b> <b>311</b> <b>311</b> <b>311</b> <b>311</b> <b>311</b> <b>311</b> <b>311</b> <b>311</b> <b>311</b> <b>311</b> <b>311</b> <b>311</b> <b>311</b> <b>311</b> <b>311</b> <b>311</b> <b>311</b> <b>311</b> <b>311</b> <b>311</b> <b>311</b> <b>311</b> <b>311</b> <b>311</b> <b>311</b> <b>311</b> <b>311</b> <b>311</b> <b>311</b> <b>311</b> <b>311</b> <b>311</b> <b>311</b> <b>311</b> <b>311</b> <b>311</b> <b>311</b> <b>311</b> <b>311</b> <b>311</b> <b>311</b> <b>311</b> <b>311</b> <b>311</b> <b>311</b> <b>311</b> <b>311</b> <b>311</b> <b>311</b> <b>311</b> <b>311</b> <b>311</b> <b>311</b> <b>311</b> <b>311</b> <b>311</b> <b>311</b> <b>311</b> <b>311</b> <b>311</b> <b>311</b> <b>311</b> <b>311</b> <b>311</b> <b>311</b> <b>311</b> <b>311</b> <b>311</b> <b>311</b> <b>311</b> <b>311</b> <b>311</b> <b>311</b> <b>311</b> <b>311</b> <b>311</b> <b>311</b> <b>311</b> <b>311</b> <b>311</b> <b>311</b> <b>311</b> <b>311</b> <b>311</b> <b>311</b> <b>311</b> <b>311</b> <b>311</b> <b>311</b> <b>311</b> <b>311</b> <b>311</b> <b>311</b> <b>311</b> <b>311</b> <b>311</b> <b>311</b> <b>311</b> <b>311</b> <b>311</b> <b>311</b> <b>311</b> <b>311</b> <b>311</b> <b>311</b> <b>311</b> <b>311</b> <b>311</b> <b>311</b> <b>311</b> <b>311</b> <b>311</b> <b>311</b> <b>311</b> <b>311</b> <b>311</b> <b>311</b> <b>311</b> <b>311</b> <b>311</b> <b>311</b> <b>311</b> <b>311</b> <b>311</b> <b>311</b> <b>311</b> <b>311</b> <b>311</b> <b>311</b> <b>311</b> <b>311</b> <b>311</b> <b>311</b> <b>311</b> <b>311</b> <b>311</b> <b>311</b> <b>311</b> <b>311</b> <b>311</b> <b>311</b> <b>311</b> <b>311</b> <b>311</b> <b>311</b> <b>311</b> <b>311</b> <b>311</b> <b>311</b> <b>311</b> <b>311</b> <b>311</b> <b>311</b> <b>311</b> <b>311</b> <b>311</b> <b>311</b> <b>31</b> <b></b>	4 . Details of Varieties HUB 236 KB 1353 NDB 1580 BH 981 KB 1369 HUB 237 BH 982 BH 980 RD 2875 RD 2875 RD 2876 UPB 1040 UPB 1042 JB 291 PL 880 BH 902 PL 881 JYOTI PL 751 RD 2552	of feed barley <b>Parentage</b> DL88/22nd IE K508/RD267/ NB3/HUB114 RD2660/RD2 Jaqriti/K169 EIBGNOT-18 '13" EMBSN- NBD1276/8H RD2552/PL4 RD2660/PEN IBON-LRA-M INBYT-LRA- DL88/K633 PL426/BC473 BH495/RD25 PL426/K537 K 12/C 251 K226/PL226 RD2035/DL4	genotypes 3YT15 6 4 683 3/RD250B 14/RD268 393 19//RD250 XCO/CHE 4-31 (EIB -M-17 (EI 3 52	s, parentage 33 38 VRON-BAR GN 2010-11 BGN 2010-1	E1 E2 E3 E4 E5 E6 E7 E8 E9 . E10 -30) E11	nments (20 Locatio Durgapu Navgaon Hisar Ludhian Varanas Rewa Faizabao Kanpur Vijapur Udaipur SK Nag	D13-14). <b>ms Lati</b> Ira 26°5 n 18°7 29°1 Ia 30°5 i 25° 24° 26°4 26°2 23°3 - 24°3 ar 24°1	tude 11 'N 10'N 10'N 16 ' N 16 ' N 17 °N 17 °N 19 ' N 15 °N 14 ' N 9 ' N	L 7: 7: 7: 8: 8: 8: 8: 8: 7: 7: 7: 7: 7: 7: 7: 7: 7: 7: 7: 7: 7:	ongitud 5 ° 47 ' E 2 ° 86' E 5 ° 52 ' E 3 ° 03 ' E 2 ° 12 ' E 0 ° 18 ' E 2 ° 55 ' E 0 ° 42 ' E 2 ° 19 ' E	e	Mean Sea Level (m) 390 8.5 215.2 247 75.5 365.7 113 125.9 41.1 582 154.52
<b>327</b> <b>Table</b> <b>Code</b> <b>31</b> <b>32</b> <b>33</b> <b>34</b> <b>35</b> <b>36</b> <b>37</b> <b>38</b> <b>39</b> <b>310</b> <b>311</b> <b>312</b> <b>313</b> <b>314</b> <b>315</b> <b>314</b> <b>315</b> <b>316</b> <b>317</b> <b>318</b> <b>319</b> <b>320</b> <b>321</b> <b>321</b> <b>322</b> <b>333</b> <b>34</b> <b>35</b> <b>36</b> <b>37</b> <b>38</b> <b>39</b> <b>310</b> <b>311</b> <b>312</b> <b>311</b> <b>312</b> <b>313</b> <b>314</b> <b>315</b> <b>316</b> <b>311</b> <b>312</b> <b>311</b> <b>312</b> <b>313</b> <b>314</b> <b>315</b> <b>316</b> <b>311</b> <b>312</b> <b>313</b> <b>314</b> <b>315</b> <b>316</b> <b>317</b> <b>316</b> <b>317</b> <b>318</b> <b>317</b> <b>318</b> <b>319</b> <b>310</b> <b>311</b> <b>311</b> <b>311</b> <b>311</b> <b>311</b> <b>311</b> <b>311</b> <b>311</b> <b>311</b> <b>311</b> <b>311</b> <b>311</b> <b>311</b> <b>311</b> <b>311</b> <b>311</b> <b>311</b> <b>311</b> <b>311</b> <b>311</b> <b>311</b> <b>311</b> <b>311</b> <b>311</b> <b>311</b> <b>311</b> <b>311</b> <b>311</b> <b>311</b> <b>311</b> <b>311</b> <b>311</b> <b>311</b> <b>311</b> <b>311</b> <b>311</b> <b>311</b> <b>311</b> <b>311</b> <b>311</b> <b>311</b> <b>311</b> <b>311</b> <b>311</b> <b>311</b> <b>311</b> <b>311</b> <b>311</b> <b>311</b> <b>311</b> <b>311</b> <b>311</b> <b>311</b> <b>311</b> <b>311</b> <b>311</b> <b>311</b> <b>311</b> <b>311</b> <b>311</b> <b>311</b> <b>311</b> <b>311</b> <b>311</b> <b>311</b> <b>311</b> <b>311</b> <b>311</b> <b>311</b> <b>311</b> <b>311</b> <b>311</b> <b>311</b> <b>311</b> <b>311</b> <b>311</b> <b>311</b> <b>311</b> <b>311</b> <b>311</b> <b>311</b> <b>311</b> <b>311</b> <b>311</b> <b>311</b> <b>311</b> <b>311</b> <b>311</b> <b>311</b> <b>311</b> <b>311</b> <b>311</b> <b>311</b> <b>311</b> <b>311</b> <b>311</b> <b>311</b> <b>311</b> <b>311</b> <b>311</b> <b>311</b> <b>311</b> <b>311</b> <b>311</b> <b>311</b> <b>311</b> <b>311</b> <b>311</b> <b>311</b> <b>311</b> <b>311</b> <b>311</b> <b>311</b> <b>311</b> <b>311</b> <b>311</b> <b>311</b> <b>311</b> <b>311</b> <b>311</b> <b>311</b> <b>311</b> <b>311</b> <b>311</b> <b>311</b> <b>311</b> <b>311</b> <b>311</b> <b>311</b> <b>311</b> <b>311</b> <b>311</b> <b>311</b> <b>311</b> <b>311</b> <b>311</b> <b>311</b> <b>311</b> <b>311</b> <b>311</b> <b>311</b> <b>311</b> <b>311</b> <b>311</b> <b>311</b> <b>311</b> <b>311</b> <b>311</b> <b>311</b> <b>311</b> <b>311</b> <b>311</b> <b>311</b> <b>311</b> <b>311</b> <b>311</b> <b>311</b> <b>311</b> <b>311</b> <b>311</b> <b>311</b> <b>311</b> <b>311</b> <b>311</b> <b>311</b> <b>311</b> <b>311</b> <b>311</b> <b>311</b> <b>311</b> <b>311</b> <b>311</b> <b>311</b> <b>311</b> <b>311</b> <b>311</b> <b>311</b> <b>311</b> <b>311</b> <b>311</b> <b>311</b> <b>311</b> <b>311</b> <b>311</b> <b>311</b> <b>311</b> <b>311</b> <b>311</b> <b>311</b> <b>311</b> <b>311</b> <b>311</b> <b>311</b> <b>311</b> <b>311</b> <b>311</b> <b>311</b> <b>311</b> <b>311</b> <b>311</b> <b>311</b> <b>311</b> <b>311</b> <b>311</b> <b>311</b> <b>311</b> <b>311</b> <b>311</b> <b>311</b> <b>311</b> <b>311</b> <b>311</b> <b>311</b> <b>311</b> <b>311</b> <b>311</b> <b>311</b> <b>311</b> <b>311</b> <b>311</b> <b>311</b> <b>311</b> <b>311</b> <b>311</b> <b>311</b> <b>311</b> <b>31</b> <b>31</b> <b></b>	4 . Details of Varieties HUB 236 KB 1353 NDB 1580 BH 981 KB 1369 HUB 237 BH 982 BH 980 RD 2875 RD 2875 RD 2876 UPB 1040 UPB 1042 JB 291 PL 880 BH 902 PL 881 JYOTI PL 751	of feed barley <b>Parentage</b> DL88/22nd IE K508/RD267/ NB3/HUB114 RD2660/RD2 Jaqriti/K169 EIBGNOT-18 '13" EMBSN- NBD1276/8H RD2552/PL4 RD2660/PEN IBON-LRA-M INBYT-LRA- DL88/K633 PL426/BC473 BH495/RD25 PL426/K537 K 12/C 251 K226/PL226	genotypes 3YT15 6 4 683 3/RD250B 14/RD268 393 19//RD250 XCO/CHE 4-31 (EIB -M-17 (EI 3 52	s, parentage 33 38 VRON-BAR GN 2010-11 BGN 2010-1	E1 E2 E3 E4 E5 E6 E7 E8 E9 . E10 -30) E11	nments (20 Locatio Durgapu Navgaon Hisar Ludhian Varanas Rewa Faizabao Kanpur Vijapur Udaipur SK Nag	D13-14). <b>ms Lati</b> Ira 26°5 n 18°7 29°1 Ia 30°5 i 25° 24° 26°4 26°2 23°3 - 24°3 ar 24°1	tude 11 'N 10'N 10'N 16 ' N 16 ' N 17 °N 17 °N 19 ' N 15 °N 14 ' N 9 ' N	L 7: 7: 7: 8: 8: 8: 8: 8: 7: 7: 7: 7: 7: 7: 7: 7: 7: 7: 7: 7: 7:	ongitud 5 ° 47 ' E 2 ° 86' E 5 ° 52 ' E 3 ° 03 ' E 2 ° 12 ' E 0 ° 18 ' E 2 ° 55 ' E 0 ° 42 ' E 2 ° 19 ' E	e	Mean Sea Level (m) 390 8.5 215.2 247 75.5 365.7 113 125.9 41.1 582 154.52
<b>G27</b> <b>Table</b> <b>Code</b> G1 G2 G3 G4 G5 G5 G6 G7 G8 G9 G10 G11 G12 G13 G14 G15 G14 G15 G16 G17 G18 G19 G20 G20 G20 G31 G32 G33 G4 G5 G5 G5 G5 G5 G5 G5 G5 G5 G5	4 . Details of Varieties HUB 236 KB 1353 NDB 1580 BH 981 KB 1369 HUB 237 BH 982 BH 980 RD 2875 RD 2875 RD 2876 UPB 1040 UPB 1042 JB 291 PL 880 BH 902 PL 881 JYOTI PL 751 RD 2552	of feed barley <b>Parentage</b> DL88/22nd IE K508/RD267/ NB3/HUB114 RD2660/RD2 Jaqriti/K169 EIBGNOT-18 '13" EMBSN- NBD1276/8H RD2552/PL4 RD2660/PEN IBON-LRA-M INBYT-LRA- DL88/K633 PL426/BC473 BH495/RD25 PL426/K537 K 12/C 251 K226/PL226 RD2035/DL4	genotypes 3YT15 6 4 683 3/RD250B 14/RD268 393 19//RD250 303 19//RD250 303 19//RD250 305 305 52 72 H549 //RI	s, parentage 33 38 VRON-BAR GN 2010-11 BGN 2010-1	E1 E2 E3 E4 E5 E6 E7 E8 E9 . E10 -30) E11	nments (20 Locatio Durgapu Navgaon Hisar Ludhian Varanas Rewa Faizabao Kanpur Vijapur Udaipur SK Nag	D13-14). <b>ms Lati</b> Ira 26°5 n 18°7 29°1 Ia 30°5 i 25° 24° 26°4 26°2 23°3 - 24°3 ar 24°1	tude 11 'N 10'N 10'N 16 ' N 16 ' N 17 °N 17 °N 19 ' N 15 °N 14 ' N 9 ' N	L 7: 7: 7: 8: 8: 8: 8: 8: 7: 7: 7: 7: 7: 7: 7: 7: 7: 7: 7: 7: 7:	ongitud 5 ° 47 ' E 2 ° 86' E 5 ° 52 ' E 3 ° 03 ' E 2 ° 12 ' E 0 ° 18 ' E 2 ° 55 ' E 0 ° 42 ' E 2 ° 19 ' E	e	Mean Sea Level (m) 390 8.5 215.2 247 75.5 365.7 113 125.9 41.1 582 154.52
327         Table         Code         31         32         33         54         35         364         35         364         355         364         355         364         355         364         355         364         355         364         355         364         357         364         357         364         357         364         357         364         357         364         357         361         311         312         313         314         315         316         317         318         319         320         321	4 . Details of Varieties HUB 236 KB 1353 NDB 1580 BH 981 KB 1369 HUB 237 BH 982 BH 980 RD 2875 RD 2876 UPB 1040 UPB 1042 JB 291 PL 880 BH 902 PL 881 JYOTI PL 751 RD 2552 BH 946	of feed barley <b>Parentage</b> DL88/22nd IE K508/RD267/ NB3/HUB114 RD2660/RD2 Jaqriti/K169 EIBGNOT-18 '13" EMBSN- NBD1276/8H RD2552/PL4 RD2660/PEN IBON-LRA-M INBYT-LRA- DL88/K633 PL426/BC473 BH495/RD25 PL426/K537 K 12/C 251 K226/PL226 RD2035/DL4 BHMS22A/B	genotypes 3YT15 6 4 683 3/RD250B 14/RD268 393 19//RD250 XCO/CHE 4-31 (EIB -M-17 (EI 3 52 72 H549 //RI /C138	s, parentage 33 33 38 VRON-BAR GN 2010-11 BGN 2010-1 9 D2552	E1 E2 E3 E4 E5 E6 E7 E8 E9 . E10 -30) E11	nments (20 Locatio Durgapu Navgaon Hisar Ludhian Varanas Rewa Faizabao Kanpur Vijapur Udaipur SK Nag	D13-14). <b>ms Lati</b> Ira 26°5 n 18°7 29°1 Ia 30°5 i 25° 24° 26°4 26°2 23°3 - 24°3 ar 24°1	tude 11 'N 10'N 10'N 16 ' N 16 ' N 17 °N 17 °N 19 ' N 15 °N 14 ' N 9 ' N	L 7: 7: 7: 8: 8: 8: 8: 8: 7: 7: 7: 7: 7: 7: 7: 7: 7: 7: 7: 7: 7:	ongitud 5 ° 47 ' E 2 ° 86' E 5 ° 52 ' E 3 ° 03 ' E 2 ° 12 ' E 0 ° 18 ' E 2 ° 55 ' E 0 ° 42 ' E 2 ° 19 ' E	e	Mean Sea Level (m) 390 8.5 215.2 247 75.5 365.7 113 125.9 41.1 582 154.52
327 Table Code 31 32 33 34 35 36 37 38 39 310 311 312 313 314 315 316 317 318 319 320 321 322 322 323 34 35 36 37 37 38 39 31 31 32 33 34 35 36 37 37 38 39 31 31 32 33 34 35 36 37 37 38 39 310 311 312 313 314 35 36 37 37 38 39 310 311 312 313 314 315 316 317 318 319 310 311 312 313 314 315 316 311 312 313 314 315 316 317 318 318 318 318 318 318 318 318	4 . Details of Varieties HUB 236 KB 1353 NDB 1580 BH 981 KB 1369 HUB 237 BH 982 BH 980 RD 2875 RD 2876 UPB 1040 UPB 1042 JB 291 PL 880 BH 902 PL 881 JYOTI PL 751 RD 2552 BH 946 HUB 113 RD 2786	of feed barley <b>Parentage</b> DL88/22nd IE K508/RD267/ NB3/HUB114 RD2660/RD2 Jaqriti/K169 EIBGNOT-18 '13" EMBSN- NBD1276/8H RD2552/PL4 RD2660/PEN IBON-LRA-M INBYT-LRA- DL88/K633 PL426/BC473 BH495/RD25 PL426/K537 K 12/C 251 K226/PL226 RD2035/DL4 BHMS22A/B KARAN2BO RD2634/NDE	genotypes 3YT15 6 4 683 3/RD250B 14/RD268 393 19//RD250 XCO/CHE 4-31 (EIB -M-17 (EI 3 52 72 H549 //RI /C138 31020//K4	s, parentage 33 33 38 VRON-BAR GN 2010-11 BGN 2010-1 9 D2552	E1 E2 E3 E4 E5 E6 E7 E8 E9 . E10 -30) E11	nments (20 Locatio Durgapu Navgaon Hisar Ludhian Varanas Rewa Faizabao Kanpur Vijapur Udaipur SK Nag	D13-14). <b>ms Lati</b> Ira 26°5 n 18°7 29°1 Ia 30°5 i 25° 24° 26°4 26°2 23°3 - 24°3 ar 24°1	tude 11 'N 10'N 10'N 16 ' N 16 ' N 17 °N 17 °N 19 ' N 15 °N 14 ' N 9 ' N	L 7: 7: 7: 8: 8: 8: 8: 8: 7: 7: 7: 7: 7: 7: 7: 7: 7: 7: 7: 7: 7:	ongitud 5 ° 47 ' E 2 ° 86' E 5 ° 52 ' E 3 ° 03 ' E 2 ° 12 ' E 0 ° 18 ' E 2 ° 55 ' E 0 ° 42 ' E 2 ° 19 ' E	e	Mean Sea Level (m) 390 8.5 215.2 247 75.5 365.7 113 125.9 41.1 582 154.52
<b>G27</b> <b>Table</b> <b>Code</b> <b>G1</b> <b>G2</b> <b>G3</b> <b>G4</b> <b>G5</b> <b>G6</b> <b>G7</b> <b>G8</b> <b>G9</b> <b>G10</b> <b>G11</b> <b>G12</b> <b>G13</b> <b>G14</b> <b>G15</b> <b>G16</b> <b>G17</b> <b>G18</b> <b>G19</b> <b>G16</b> <b>G17</b> <b>G18</b> <b>G19</b> <b>G20</b> <b>G21</b> <b>G21</b> <b>G21</b> <b>G23</b> <b>G31</b> <b>G31</b> <b>G31</b> <b>G31</b> <b>G31</b> <b>G31</b> <b>G31</b> <b>G31</b> <b>G31</b> <b>G31</b> <b>G31</b> <b>G31</b> <b>G31</b> <b>G31</b> <b>G31</b> <b>G31</b> <b>G31</b> <b>G31</b> <b>G31</b> <b>G31</b> <b>G31</b> <b>G31</b> <b>G31</b> <b>G31</b> <b>G31</b> <b>G31</b> <b>G31</b> <b>G31</b> <b>G31</b> <b>G31</b> <b>G31</b> <b>G31</b> <b>G31</b> <b>G31</b> <b>G31</b> <b>G31</b> <b>G31</b> <b>G31</b> <b>G31</b> <b>G31</b> <b>G31</b> <b>G31</b> <b>G31</b> <b>G31</b> <b>G31</b> <b>G31</b> <b>G31</b> <b>G31</b> <b>G31</b> <b>G31</b> <b>G31</b> <b>G31</b> <b>G31</b> <b>G31</b> <b>G31</b> <b>G31</b> <b>G31</b> <b>G31</b> <b>G31</b> <b>G31</b> <b>G31</b> <b>G31</b> <b>G31</b> <b>G31</b> <b>G31</b> <b>G31</b> <b>G31</b> <b>G31</b> <b>G31</b> <b>G31</b> <b>G31</b> <b>G31</b> <b>G31</b> <b>G31</b> <b>G31</b> <b>G31</b> <b>G31</b> <b>G31</b> <b>G31</b> <b>G31</b> <b>G31</b> <b>G31</b> <b>G31</b> <b>G31</b> <b>G31</b> <b>G31</b> <b>G31</b> <b>G31</b> <b>G31</b> <b>G31</b> <b>G31</b> <b>G31</b> <b>G31</b> <b>G31</b> <b>G31</b> <b>G31</b> <b>G31</b> <b>G31</b> <b>G32</b> <b>G32</b> <b>G32</b> <b>G32</b> <b>G32</b> <b>G32</b> <b>G32</b> <b>G32</b> <b>G32</b> <b>G32</b> <b>G32</b> <b>G32</b> <b>G32</b> <b>G32</b> <b>G32</b> <b>G32</b> <b>G32</b> <b>G32</b> <b>G32</b> <b>G32</b> <b>G32</b> <b>G32</b> <b>G32</b> <b>G32</b> <b>G32</b> <b>G32</b> <b>G32</b> <b>G32</b> <b>G32</b> <b>G32</b> <b>G32</b> <b>G32</b> <b>G32</b> <b>G32</b> <b>G32</b> <b>G32</b> <b>G32</b> <b>G32</b> <b>G32</b> <b>G32</b> <b>G32</b> <b>G32</b> <b>G32</b> <b>G32</b> <b>G32</b> <b>G32</b> <b>G32</b> <b>G32</b> <b>G32</b> <b>G32</b> <b>G32</b> <b>G32</b> <b>G33</b> <b>G35</b> <b>G35</b> <b>G35</b> <b>G35</b> <b>G35</b> <b>G35</b> <b>G35</b> <b>G35</b> <b>G35</b> <b>G35</b> <b>G35</b> <b>G35</b> <b>G35</b> <b>G35</b> <b>G35</b> <b>G35</b> <b>G35</b> <b>G35</b> <b>G35</b> <b>G35</b> <b>G35</b> <b>G35</b> <b>G35</b> <b>G35</b> <b>G35</b> <b>G35</b> <b>G35</b> <b>G35</b> <b>G35</b> <b>G35</b> <b>G35</b> <b>G35</b> <b>G35</b> <b>G35</b> <b>G35</b> <b>G35</b> <b>G35</b> <b>G35</b> <b>G35</b> <b>G35</b> <b>G35</b> <b>G35</b> <b>G35</b> <b>G35</b> <b>G35</b> <b>G35</b> <b>G35</b> <b>G35</b> <b>G35</b> <b>G35</b> <b>G35</b> <b>G35</b> <b>G35</b> <b>G35</b> <b>G35</b> <b>G35</b> <b>G35</b> <b>G35</b> <b>G35</b> <b>G35</b> <b>G35</b> <b>G35</b> <b>G35</b> <b>G35</b> <b>G35</b> <b>G35</b> <b>G35</b> <b>G35</b> <b>G35</b> <b>G35</b> <b>G35</b> <b>G35</b> <b>G35</b> <b>G35</b> <b>G35</b> <b>G35</b> <b>G35</b> <b>G35</b> <b>G35</b> <b>G35</b> <b>G35</b> <b>G35</b> <b>G35</b> <b>G35</b> <b>G35</b> <b>G35</b> <b>G35</b> <b>G35</b> <b>G35</b> <b>G35</b> <b>G35</b> <b>G35</b> <b>G35</b> <b>G35</b> <b>G35</b> <b>G35</b> <b>G35</b> <b>G35</b> <b>G35</b> <b>G35</b> <b>G35</b> <b>G35</b> <b>G35</b> <b>G35</b> <b>G35</b> <b>G35</b> <b>G35</b> <b>G35</b> <b>G35</b> <b>G35</b> <b>G35</b> <b></b>	4 . Details of Varieties HUB 236 KB 1353 NDB 1580 BH 981 KB 1369 HUB 237 BH 982 BH 980 RD 2875 RD 2876 UPB 1040 UPB 1042 JB 291 PL 880 BH 902 PL 881 JYOTI PL 751 RD 2552 BH 946 HUB 113 RD 2786 JB 290	of feed barley <b>Parentage</b> DL88/22nd IE K508/RD267/ NB3/HUB114 RD2660/RD2 Jaqriti/K169 EIBGNOT-18 '13" EMBSN- NBD1276/8H RD2552/PL4 RD2660/PEN IBON-LRA-N INBYT-LRA- DL88/K633 PL426/BC473 BH495/RD25 PL426/K537 K 12/C 251 K226/PL226 RD2035/DL4 BHMS22A/B KARAN2BO RD2634/NDE JB58/RD250	genotypes 3YT15 6 4 683 3/RD250B 14/RD268 393 19//RD250 XCO/CHE 4-31 (EIB -M-17 (EI 3 52 72 H549 //RI /C138 81020//K4 B	s, parentage 33 38 38 38 39 VRON-BAR GN 2010-11 BGN 2010-11 BGN 2010-1 2010-1 25	E1 E2 E3 E4 E5 E6 E7 E8 E9 . E10 -30) E11	nments (20 Locatio Durgapu Navgaon Hisar Ludhian Varanas Rewa Faizabao Kanpur Vijapur Udaipur SK Nag	D13-14). <b>ms Lati</b> Ira 26°5 n 18°7 29°1 Ia 30°5 i 25° 24° 26°4 26°2 23°3 - 24°3 ar 24°1	tude 11 'N 10'N 10'N 16 ' N 16 ' N 17 °N 17 °N 19 ' N 15 °N 14 ' N 9 ' N	L 7: 7: 7: 8: 8: 8: 8: 8: 7: 7: 7: 7: 7: 7: 7: 7: 7: 7: 7: 7: 7:	ongitud 5 ° 47 ' E 2 ° 86' E 5 ° 52 ' E 3 ° 03 ' E 2 ° 12 ' E 0 ° 18 ' E 2 ° 55 ' E 0 ° 42 ' E 2 ° 19 ' E	e	Mean Sea Level (m) 390 8.5 215.2 247 75.5 365.7 113 125.9 41.1 582 154.52
G27         Table         Code         G1         G2         G3         G4         G5         G6         G7         G8         G9         G10         G11         G12         G13         G14         G15         G16         G17         G18         G19         G20         G21         G22         G23         G24	4 . Details of Varieties HUB 236 KB 1353 NDB 1580 BH 981 KB 1369 HUB 237 BH 982 BH 980 RD 2875 RD 2876 UPB 1040 UPB 1042 JB 291 PL 880 BH 902 PL 881 JYOTI PL 751 RD 2552 BH 946 HUB 113 RD 2786 JB 290 RD 2877	of feed barley <b>Parentage</b> DL88/22nd IE K508/RD267/ NB3/HUB114 RD2660/RD2 Jaqriti/K169 EIBGNOT-18 '13" EMBSN- NBD1276/8H RD2552/PL4 RD2660/PEN IBON-LRA-M INBYT-LRA-M INBYT-LRA-M INBYT-LRA-M DL88/K633 PL426/BC473 BH495/RD255 PL426/K537 K 12/C 251 K226/PL226 RD2035/DL4 BHMS22A/B KARAN2BO RD2634/NDF JB58/RD250 RD2052/DWM	genotypes 3YT15 6 4 683 3/RD250B 14/RD268 393 19//RD250 XCO/CHE 4-31 (EIB -M-17 (EI 3 52 72 H549 //RI /C138 81020//K4 B R64//RD20	s, parentage 33 33 38 VRON-BAR GN 2010-11 BGN 2010-1 D2552 25 660	E1 E2 E3 E4 E5 E6 E7 E8 E9 . E10 -30) E11	nments (20 Locatio Durgapu Navgaon Hisar Ludhian Varanas Rewa Faizabao Kanpur Vijapur Udaipur SK Nag	D13-14). <b>ms Lati</b> Ira 26°5 n 18°7 29°1 Ia 30°5 i 25° 24° 26°4 26°2 23°3 - 24°3 ar 24°1	tude 11 'N 10'N 10'N 16 ' N 16 ' N 17 °N 17 °N 19 ' N 15 °N 14 ' N 9 ' N	L 7: 7: 7: 8: 8: 8: 8: 8: 7: 7: 7: 7: 7: 7: 7: 7: 7: 7: 7: 7: 7:	ongitud 5 ° 47 ' E 2 ° 86' E 5 ° 52 ' E 3 ° 03 ' E 2 ° 12 ' E 0 ° 18 ' E 2 ° 55 ' E 0 ° 42 ' E 2 ° 19 ' E	e	Mean Sea Level (m) 390 8.5 215.2 247 75.5 365.7 113 125.9 41.1 582 154.52
G27           Table           Code           G1           G2           G3           G4           G5           G6           G7           G8           G9           G10           G11           G12           G13           G14           G15           G16           G17           G18           G19           G20           G21           G22           G23           G24           G25           G23           G24           G25	4 . Details of Varieties HUB 236 KB 1353 NDB 1580 BH 981 KB 1369 HUB 237 BH 982 BH 980 RD 2875 RD 2876 UPB 1040 UPB 1042 JB 291 PL 880 BH 902 PL 881 JYOTI PL 751 RD 2552 BH 946 HUB 113 RD 2786 JB 290 RD 2877 UPB 1041	of feed barley <b>Parentage</b> DL88/22nd IE K508/RD267/ NB3/HUB114 RD2660/RD2 Jaqriti/K169 EIBGNOT-18 '13" EMBSN- NBD1276/8H RD2552/PL4 RD2660/PEN IBON-LRA-M INBYT-LRA- DL88/K633 PL426/BC473 BH495/RD255 PL426/K537 K 12/C 251 K226/PL226 RD2035/DL4 BHMS22A/B KARAN2BO RD2634/NDE JB58/RD250 RD2052/DW1 IBON-HI-33	genotypes 3YT15 6 4 683 3/RD250B 14/RD268 393 19//RD250 IO//RD250 I	s, parentage 33 33 38 VRON-BAR GN 2010-11 BGN 2010-1 D2552 25 660 012-13-45)	E1 E2 E3 E4 E5 E6 E7 E8 E9 . E10 -30) E11	nments (20 Locatio Durgapu Navgaon Hisar Ludhian Varanas Rewa Faizabao Kanpur Vijapur Udaipur SK Nag	D13-14). <b>ms Lati</b> Ira 26°5 n 18°7 29°1 Ia 30°5 i 25° 24° 26°4 26°2 23°3 - 24°3 ar 24°1	tude 11 'N 10'N 10'N 16 ' N 16 ' N 17 °N 17 °N 19 ' N 15 °N 14 ' N 9 ' N	L 7: 7: 7: 8: 8: 8: 8: 8: 7: 7: 7: 7: 7: 7: 7: 7: 7: 7: 7: 7: 7:	ongitud 5 ° 47 ' E 2 ° 86' E 5 ° 52 ' E 3 ° 03 ' E 2 ° 12 ' E 0 ° 18 ' E 2 ° 55 ' E 0 ° 42 ' E 2 ° 19 ' E	e	Mean Sea Level (m) 390 8.5 215.2 247 75.5 365.7 113 125.9 41.1 582 154.52
G27 Table Code G1 G2 G3 G4 G5 G6 G7 G8 G9 G10 G11 G12 G13 G14 G15 G14 G15 G16 G17 G18 G16 G17 G18 G19 G20 G21 G22 G23 G24 G25 G24 G25 G24 G25 G24	4 . Details of Varieties HUB 236 KB 1353 NDB 1580 BH 981 KB 1369 HUB 237 BH 982 BH 980 RD 2875 RD 2876 UPB 1040 UPB 1042 JB 291 PL 880 BH 902 PL 881 JYOTI PL 751 RD 2552 BH 946 HUB 113 RD 2786 JB 290 RD 2877 UPB 1041 RD 2874	of feed barley <b>Parentage</b> DL88/22nd IE K508/RD267/ NB3/HUB114 RD2660/RD2 Jaqriti/K169 EIBGNOT-18 '13" EMBSN- NBD1276/8H RD2552/PL4 RD2660/PEN IBON-LRA-M INBYT-LRA- DL88/K633 PL426/BC473 BH495/RD25 PL426/K537 K 12/C 251 K226/PL226 RD2035/DL4 BHMS22A/B KARAN2BO RD2634/NDE JB58/RD250 RD2052/DW1 IBON-HI-33 NDB 1173 /B	genotypes 3YT15 6 4 683 3/RD250B 14/RD268 393 19//RD250 4-31 (EIB -M-17 (EI 3 52 72 H549 //RI /C138 81020//K4 B R64//RD24 (EIBGN 2 H902// RI	s, parentage 33 33 38 VRON-BAR GN 2010-11 BGN 2010-1 D2552 25 660 012-13-45)	E1 E2 E3 E4 E5 E6 E7 E8 E9 . E10 -30) E11	nments (20 Locatio Durgapu Navgaon Hisar Ludhian Varanas Rewa Faizabao Kanpur Vijapur Udaipur SK Nag	D13-14). <b>ms Lati</b> Ira 26°5 n 18°7 29°1 Ia 30°5 i 25° 24° 26°4 26°2 23°3 - 24°3 ar 24°1	tude 11 'N 10'N 10'N 16 ' N 16 ' N 17 °N 17 °N 19 ' N 15 °N 14 ' N 9 ' N	L 7: 7: 7: 8: 8: 8: 8: 8: 7: 7: 7: 7: 7: 7: 7: 7: 7: 7: 7: 7: 7:	ongitud 5 ° 47 ' E 2 ° 86' E 5 ° 52 ' E 3 ° 03 ' E 2 ° 12 ' E 0 ° 18 ' E 2 ° 55 ' E 0 ° 42 ' E 2 ° 19 ' E	e	Mean Sea Level (m) 390 8.5 215.2 247 75.5 365.7 113 125.9 41.1 582 154.52
G27           Table           Code           G1           G2           G3           G4           G5           G6           G7           G8           G9           G10           G11           G12           G13           G14           G15           G16           G17           G18           G19           G20           G21           G22           G23           G24           G25           G26           G27	4 . Details of Varieties HUB 236 KB 1353 NDB 1580 BH 981 KB 1369 HUB 237 BH 982 BH 980 RD 2875 RD 2876 UPB 1040 UPB 1042 JB 291 PL 880 BH 902 PL 881 JYOTI PL 751 RD 2552 BH 946 HUB 113 RD 2786 JB 290 RD 2877 UPB 1041 RD 2874	of feed barley <b>Parentage</b> DL88/22nd IE K508/RD267/ NB3/HUB114 RD2660/RD2 Jaqriti/K169 EIBGNOT-18 '13" EMBSN- NBD1276/8H RD2552/PL4 RD2660/PEN IBON-LRA-M INBYT-LRA- DL88/K633 PL426/BC473 BH495/RD255 PL426/K537 K 12/C 251 K226/PL226 RD2035/DL4 BHMS22A/B KARAN2BO RD2634/NDE JB58/RD250 RD2052/DW1 IBON-HI-33	genotypes 3YT15 6 4 683 3/RD250B 14/RD268 393 19//RD250 4-31 (EIB -M-17 (EI 3 52 72 H549 //RI /C138 81020//K4 B R64//RD24 (EIBGN 2 H902// RI	s, parentage 33 33 38 VRON-BAR GN 2010-11 BGN 2010-1 D2552 25 660 012-13-45)	E1 E2 E3 E4 E5 E6 E7 E8 E9 . E10 -30) E11	nments (20 Locatio Durgapu Navgaon Hisar Ludhian Varanas Rewa Faizabao Kanpur Vijapur Udaipur SK Nag	D13-14). <b>ms Lati</b> Ira 26°5 n 18°7 29°1 Ia 30°5 i 25° 24° 26°4 26°2 23°3 - 24°3 ar 24°1	tude 11 'N 10'N 10'N 16 ' N 16 ' N 17 °N 17 °N 19 ' N 15 °N 14 ' N 9 ' N	L 7: 7: 7: 8: 8: 8: 8: 8: 7: 7: 7: 7: 7: 7: 7: 7: 7: 7: 7: 7: 7:	ongitud 5 ° 47 ' E 2 ° 86' E 5 ° 52 ' E 3 ° 03 ' E 2 ° 12 ' E 0 ° 18 ' E 2 ° 55 ' E 0 ° 42 ' E 2 ° 19 ' E	e	Mean Sea Level (m) 390 8.5 215.2 247 75.5 365.7 113 125.9 41.1 582 154.52

Source of variation	Degree of freedom	Mean Sum of squares	Variance ratio	% TSS	% GxE
Treatments	335	437.4	18.17	85.63	
Genotypes	27	439.4	18.26	6.93	
Environments	11	5669.1	169.23	36.44	
Block	36	33.5	1.39		
Interactions	297	243.4	10.12	42.25	
IPCA 1	37	628.2	26.10		32.15
IPCA 2	35	418.3	17.38		20.25
IPCA 3	33	341.6	14.20		15.59
IPCA 4	31	245.0	10.18		10.51
Residuals	161	96.5	4.01		
Error	972	24.1			
Total	1343	127.4			

Table 5. AMMI analysis of barley genotypes over locations (2013-14).

%TSS, percentage of total sum of squares, % GxE, percentage of GxE total sum of squares

\*\*\* denotes significant at 0.001 level of significance

Table 6: Recent AMMI	estimates and	l ranking of	genotypes	(2013-14).
----------------------	---------------	--------------	-----------	------------

Code	Genotype	Gm	R <sub>Gm</sub>	IPCA1	IPCA2	IPCA3	IPCA4	D	R <sub>D</sub>	ASV	R <sub>ASV</sub>	GSI
<u>G1</u>	HUB 236	40.72	18	1.436	1.275	-1.048	0.394	2.22	12	2.61	15	33
G2	KB 1353	43.55	8	0.481	0.334	-1.021	-0.797	1.42	2	0.83	5	13
G3	NDB 1580	43.67	7	1.678	-0.023	0.724	0.443	1.88	7	2.66	16	23
G4	BH 981	42.81	13	0.174	1.663	1.441	-2.567	3.39	21	1.69	13	26
G5	KB 1369	41.87	15	-0.156	0.819	1.095	2.380	2.75	15	0.86	6	21
G6	HUB 237	42.35	14	-2.501	2.234	-1.194	0.926	3.68	25	4.56	24	38
G7	BH 982	41.36	17	0.324	-3.114	0.134	-0.384	3.16	17	3.16	19	36
<b>G8</b>	BH 980	43.36	9	2.952	-1.544	-0.543	1.131	3.56	24	4.93	25	34
G9	RD 2875	38.74	25	-3.516	-0.635	-2.327	1.786	4.62	27	5.62	27	52
G10	RD 2876	36.38	28	-1.378	-2.493	-1.027	1.018	3.19	18	3.32	21	49
G11	UPB 1040	38.95	24	0.163	-0.723	0.453	-1.545	1.77	5	0.77	3	27
G12	UPB 1042	38.32	26	0.105	-0.759	-0.895	-1.377	1.81	6	0.78	4	30
G13	JB 291	40.19	20	0.118	0.961	0.575	1.678	2.02	9	0.98	8	28
G14	PL 880	45.02	5	0.809	1.087	-1.799	-1.674	2.81	16	1.68	12	17
G15	BH 902	45.1	4	-0.685	-1.044	3.098	-0.741	3.42	22	1.51	10	14
G16	PL 881	40.54	19	-2.731	2.691	2.766	-0.361	4.74	28	5.10	26	45
G17	JYOTI	43.17	10	2.212	1.866	-0.467	1.578	3.33	20	3.98	23	33
G18	PL 751	42.92	11	1.912	-1.208	1.421	-0.635	2.75	14	3.27	20	31
G19	RD 2552	47.81	2	1.203	0.312	0.822	1.379	2.03	10	1.93	14	16
G20	BH 946	48.02	1	-0.677	0.381	-0.277	-1.217	1.47	3	1.14	9	10
G21	HUB 113	46.99	3	0.330	0.797	-1.259	-0.570	1.63	4	0.95	7	10
G22	RD 2786	41.73	16	-3.826	-1.232	1.451	-0.470	4.30	26	6.20	28	44
G23	JB 290	44.22	6	-0.344	0.162	-1.100	-0.630	1.32	1	0.57	2	8
G24	RD 2877	36.54	27	-0.776	-3.381	-0.291	0.269	3.49	23	3.60	22	49
G25	UPB 1041	40.05	21	-0.845	1.000	-2.667	-1.241	3.22	19	1.67	11	32
G26	RD 2874	42.88	12	-0.049	0.210	1.309	1.433	1.95	8	0.22	1	13
G27	NDB 1578	39.38	23	1.680	0.494	0.560	0.979	2.08	11	2.71	17	40
G28	KB 1367	39.81	22	1.907	-0.129	0.068	-1.185	2.25	13	3.03	18	40
Gm-Ge	enotype mean yield	, ASV-Al	MMI s	tability valu	ue, D- AMN	II Distance;	GSI -Genot	ypic Sta	bility	Index		

followed by G2(KB 1205), G26(UPB 1034) (table 6). AMMI analysis plots the mean effects of genotypes and locations on the abscissa and IPCA-1 scores of both effects, simultaneously on the ordinate (Figure 1). The differences in main effects reflected by displacement along the abscissa, whereas the positions along the ordinate differentiates the interaction effects. During the first year of study genotypes G1( PL 751), G9( BH 972) and G27( PL 872) with IPCA-1 scores close to zero had small interactions and had wider adaptation to the tested environments (Carbonell *et al.*, 2004). The environments showed variability in both main effects and interactions as scattered in all quadrants (Figure 1). The high yielder environments Durgapura and SK nagar can be seen in quadrant-II, with minimum interaction effects, high negative IPCA-1 scores. The low potential environment Vijapur was in quadrant- I, with low negative IPCA-1 and yield. Faizabad environment showed higher yield potential with positive IPCA-1. The discriminating ability of the environments can be judged by calculating the distance of each environment from the biplot origin. In this regard, the environments E-1, E-2 and E-3 are most discriminating as indicated by long distance from the biplot origin. (Samonte et al., 2005).IPCA1 was plotted in the x-axis versus IP-CA2 in the y-axis (Figure 3). the genotypes closer to the center would be stable and vice versa for unstable genotypes (Purchase et al., 2000). The G13 (RD 2552) located near to the origin implied its stable behavior as compared to the genotypes G3 (BH 970), G17 (JB 277), G9( BH 972), G12( KB 1204), G18( JYOTI) located distant from the origin. The cosine of angle involving a pair of environment or genotype vectors approximated correlation (Mortazavian et al., 2014). An acute angle (less than 90°) indicates a strong positive correlation between environments (SK Nagar, Durgapura), (Pusa, Faizabad); an angle close to  $90^{\circ}$ indicates the environments are not correlated(Tabiji, Faizabad), (SK Nagar, Tabiji); whereas, an obtuse angle close to 180° represents a strong negative relationship (Faizabad, Durgapura) and (SK Nagar, Faizabad). Vectors corresponding to (Pusa, Tabiji) showed angles more than 90° angle suggesting that these environments tend to discriminate among genotypes in a similar manner. During the year 2013-14, G5( RD 2786), G4( NDB 1554) and G26( UPB 1034) with IPCA-1 scores close to zero had small interactions as well as wider adaptation to the tested environments (Figure 4). Banswara was spotted as high yielder environment in quadrant-II, with minimum interaction effects, high negative IPCA-1 scores. Udaipur showed the low yielder environment in quadrant- I, with low negative IPCA-1 and yield. Locations Faizabad and Hisar showed higher yield with positive IPCA-1.

G26 (UPB 1034), G23( DWRB 109) located near to the origin implied stable behavior as compared to the genotypes distant from the origin G8 (UPB 1035), G24 (UPB 1036), G22( JB 278), G16( RD 2854), G17 (JB 277) for second year of study. Strong positive correlation exhibited between environments (Vijapur, SK Nagar),(Durgapura, Banswara),(Faizabad, Kanpur) as observed acute angle,; an angle close to 90° indicated the environments were not correlated(Hias, Kanpur), (Kanpur, Durgapura) ; whereas, an obtuse angle close to 180° represented a strong negative relationship (Varanasi,Rewa) ..

#### ACKNOWLEDGEMENTS

The support provided by Dr A. Sarkar, ICARDA New Delhi and Dr Murari Singh, Senior Biometrician, ICARDA Jordan sincerely acknowledged by authors. The multi-environment testing of barley genotypes was performed within the AICW&BIP project at centers across the country. Authors are grateful to all the staff of centers under AICW&BIP for the hard work to carry the field evaluation and data recording.

### REFERENCES

- Abdipur, M. and Vaezi, B. (2014). Analysis of the genotype-by -environment interaction of winter barley tested in the Rain -fed Regions of Iran by AMMI Adjustment. *Bulgarian Journal of Agricultural Science*. 20 (2): 421-427.
- Alake, C. O. and Ariyo, O. J. (2012). Comparative Analysis of Genotype x Environment Interaction Techniques in West African Okra (Abelmoschus caillei, A. Chev Stevels). J. Agric. Sci. 4 (4): 135-150.
- Bavandpori, F., Ahmadi, J. and Hossaini, S. (2015). Yield Stability Analysis of Bread Wheat Lines using AMMI Model. *Agricultural Communications*. 3(1): 8-15.
- Carbonell, S.A., Filho J.A., Dias L.A., Garcia A.A. and Morais, L.K. 2004. Common bean genotypes and lines interactions with environments. *Scientific Agric.*, 61:169-177.
- Dehghani H, Ebadi, A. and Yousefi, A. (2006). Biplot analysis of genotype by environment interaction for barley yield in Iran. *Agronomy Journal* 98: 388-393.
- Farshadfar, E. (2008). Incorporation of AMMI stability value and grain yield in a single non-parametric index (GSI) in bread wheat. *Pakistan Journal of Biological Sciences*. 11(14): 1791-1796.
- Mortazavian, S. M. M., Nikkhah, H. R., Hassani, F. A., Sharif-al -Hosseini, M., Taheri, M., and Mahlooji, M. (2014). GGE biplot and AMMI analysis of yield performance of barley genotypes across different environments in Iran. J. Agr. Sci. Tech. 16: 609-622.
- Ntawuruhunga, P.H., Rubaihayo, P., Whyte, J.B.A., Dixon, A.G.O. and Osiru, D.S.O. (2001). Additive main effects and multiplication interaction analysis for storage root yield of cassava genotypes evaluated in Uganda. *Africa Crop Sciences Journal*, 9 (4):591-598.
- Purchase, J.L., Hatting, H. and Vandeventer, C.S. (2000). Genotype × environment interaction of winter wheat (Triticum aestivum L.) in South Africa: Stability analysis of yield performance. *South African Journal of Plant and Soil*. 17: 101-107.
- Samonte, S.O.P.B., Wilson L.T., Mcclung, A.M. and Medley, J.C.(2005). Targeting cultivar onto rice growing environments using AMMI and SREG GGE biplot analyses. *Crop Sci.* 45: 2414-2424.
- VSN International .(2014). GenStat for Windows 17th Edition. VSN International, Hemel Hempstead, UK.
- Yan, W., and Hunt, L.A. (2001). Interpretation of genotype environment interaction for winter wheat yield in Ontario. *Crop Science* 41:19-25.
- Zang, Z., Lu, C. and Xiang, Z.H. (1998). Analysis of variety stability based on AMMI model. *Acta Agron. Sin.* 24: 304-309.
- Zobel, R.W., Wright, M.J., and Gauch, H.G. Jr. (1988). Statistical analysis of yield trial. *Agronomy Journal*. 80:388-393.