GUIDELINES AND PROCEDURES FOR SAFE FOOD AND FORAGE CROPS GERMPLASM MOVEMENT



















International Center for Agricultural Research in the Dry Areas (ICARDA



Contributors:

- Abdoul Aziz Niane, Seed Scientist
- Safaa Kumari, Head of Seed Health Lab & Plant Virologist
- Seid Ahmed Kemal, Pulse Pathologist
- Mustapha El-Bouhssini, Entomologist
- Ahmed Amri, Head of Genetic Resources Section and Plant Geneticist
- Abdul Rahman Moukahel, Research Assistant, Seed Health Laboratory
- Michael Baum, Director of Biodiversity and Integrated Management Program (BIGMP)
- Wuletaw Tadesse, Spring Bread Wheat Breeder

Table of Contents

Introduction	4
Standard Operating Procedures	5
Quarantine Monitoring, Clearance and Documentation	5
Post-Entry Quarantine Isolation Areas (PEQIAs)	5
Exchange of Genetic Resources.	6
Exchange of Microbial Genetic Resources.	6
Seed Production for International Nurseries.	6
Figure 1. ICARDA quarantine monitoring and clearance facilities	
Figure 2. International Nursery seed production, packaging and dispatch	
Figure 3. Movement of genetic resources and breeding lines to and from ICARDA	
Figure 4. Institutional arrangements for germplasm handling within ICARDA	10
Figure 5. ICARDA facilities for seed production, germplasm rejuvenation, post-harvest, quar- clearance and distribution	11
Figure 6. Flow chart for progress of incoming seeds to ICARDA research platforms	
Figure 7. Flow chart progress of for outgoing seeds from ICARDA to collaborators	13
Table 1. Quarantine seed-borne pests and their detection methods	
Table 2. Shipping requirements for germplasm and nursery exchanges with different ICARDA cooper	ating countries18
Annex 1. Seed Dispatch Request Proforma	22
Annex 2. Sample phytosanitary certificate-Lebanon	
Annex 3. Certificate of donation	
Annex 4. GMO free declaration	
Annex 5. Commercial invoice	
Annex 6. Import permit for Lebanon	
Annex 7. Report for destroying seeds and plants infected with quarantine pests	28

Introduction

Within the framework of the CGIAR, ICARDA has the world mandate for the improvement of barley, lentil and faba bean. It also has a regional mandate for the improvement of wheat (bread and durum), Kabuli chickpea and pasture and forage crops in the dry areas. The development of improved germplasm and elite genotypes for use by national, regional and international breeding programs is the major objective of the ICARDA crop improvement program. ICARDA holds 'in trust' rich and valuable collections of genetic resources of cereals, food legumes, forages and range species in its genebanks that are located in Lebanon, Morocco and Syria. Based on CGIAR Intellectual Assets Principles, the breeding germplasm (including germplasm under development) developed by ICARDA and all the genetic resources held in trust are considered international public goods (IPGs) to be made available upon request to national and international researchers, individuals from the private sector, graduate students, farmers, and others around the world for use in breeding, research and education purposes. They are made available by means of the Standard Material Transfer Agreement (SMTA). Facilitated seed and germplasm exchange and movement are vital for crop improvement and conservation, as well as for use as genetic resources.

ICARDA has to ensure, to the best of its capacity and knowledge, and in close collaboration with national quarantine services, that all incoming and outgoing seeds are free from seed-borne pathogens, insect pests and weeds of quarantine importance for the sake of the countries sending and/or receiving the seeds.

The Seed Health Laboratory (SHL) established at ICARDA aims to test the seed health status of all incoming and outgoing seed samples of breeding germplasm and genetic resources (crop and microbial genetic resources) and to contribute to the disinfection and cleaning of infected and infested seeds prior to their distribution and use. ICARDA-SHL collaborates with the quarantine services of the host countries, where ICARDA has breeding and genetic resource conservation activities, to ensure safe movement of seeds and to avoid any breaches of the host and receiving countries' quarantine protocols. In order to safeguard countries from quarantine risks (insect pests, pathogens and weeds) associated with the movement of germplasm, ICARDA follows a regulatory and quarantine program working in close collaboration with competent institutions where ICARDA has platforms for crop breeding, germplasm multiplication and evaluation and genetic resources.

In the past, ICARDA, in collaboration with the Food and Agriculture Organization of the United Nations/International Plant Genetic Resources Institute (FAO/IPGRI), published Technical Guidelines for the Safe Movement of Germplasm No. 14 on 22 March 1994. The Guidelines included the standard quarantine monitoring and clearance procedures dedicated to Small Grain Temperate Cereals which are also applied to legumes and other crops. ICARDA-SHL updates

these guidelines whenever there are modifications or changes in the detection methods by the International Seed Testing Association (ISTA).

Inevitably, the movement of germplasm involves risks of accidentally introducing plant quarantine pests along with the host plant materials (mainly seeds) and poses a significant risk to the importing countries. In order to minimize such risks, effective testing procedures are required to ensure that incoming and outgoing breeding germplasm and genetic resources are free of pests that are of quarantine concern.

This bulletin describes, step by step, the standard operating procedures to be followed by ICARDA scientists and cooperators to comply with the nationally and internationally recognized standards for safe germplasm movement/exchange for ICARDA mandated food and forage germplasm and genetic resources.

Standard Operating Procedures

Movement of germplasm (international nurseries, diseases and insect pest nurseries, mapping populations, segregating populations, and genetic resources) are available as IPGs to requestors in all countries around the world. Both external and internal exchange of genetic resources (landraces, wild relatives, crop and microbial genetic stocks) are handled by the Genetic Resources Section (GRS), whereas breeding germplasm falls under the jurisdiction of the plant breeders supported by the International Nurseries (IN) platform. Seed health testing of all seeds to be exported from and imported to ICARDA is strictly handled by SHL (Figures 1, 2 and 3). The standard operating procedures for the incoming and outgoing seeds are illustrated in Figures 4 and 5.

Quarantine Monitoring, Clearance and Documentation

ICARDA-SHL is responsible for the monitoring, clearance and documentation of safe germplasm movement at the centers in Lebanon, Morocco and Syria. All incoming and outgoing genetic resources and breeding germplasm must go through a strict quarantine monitoring system (Seed health testing, quarantine clearance based on national and international procedures, norms and procedures (Tables 1 and 2: https://www.seedtest.org/en/seed-health-methods- content---1--1452.html). Seeds cleared from the customs and quarantine services of ICARDA host countries are directly received by SHL, fumigated and then subjected to appropriate visual and microscopic examinations. If pest(s) are detected, appropriate eradication treatments, such as fumigation, heat treatment or chemical dressing, are applied before the release of the materials for sowing. Seeds that are released after laboratory testing are then planted without exception in the Post-Entry Quarantine Isolation Areas.

The quarantine monitoring and clearance procedures for seeds produced by ICARDA start with field inspections at different crop growth stages. This is followed by seed sampling and testing based on the requirements of host and recipient countries and on international seed health testing norms and standards. After rigorous field inspection and a comprehensive review of seed health test results, a phytosanitary certificate is issued by the quarantine authorities of the respective host country. All quarantine monitoring and clearance procedures are fully documented. This documentation includes the following: germplasm dispatch request proforma, phytosanitary certificate, certificates of donation, GMO free certificate, commercial invoices and certificates of origin (Annexes 1–6).

The exchange of breeding genotypes and genetic resources held at ICARDA is guided by the International Treaty on Genetic Resources for Food and Agriculture where a duly filled and signed Standard Material Transfer Agreement (SMTA) is compulsory to access the materials for conservation and use in research, breeding and education.

Post-Entry Quarantine Isolation Areas (PEQIAs)

ICARDA uses PEQIAs established at Marchouch (Morocco), Terbol (Lebanon) and Tel-Hadya (Syria) research stations and the designated PEQIA of host countries (Ethiopia, Turkey and India) to avoid any possible introduction of seed-borne pest(s). At ICARDA stations, the management of the PEQIA is under the supervision of the SHL staff, in close collaboration with researchers who are importing the seeds. The optimum number of plants (minimum sample size) needed to harvest a sufficient quantity of seeds for storage and to maintain genetic integrity of the sample should be planted, making sure to leave part of the seeds for replanting in case of crop failure. Optimal planting and crop management practices to ensure production of high quality seeds are required, and they include:

- Uniform plots with good drainage, free from weeds, pests and pathogens.
- Fertility and water management to provide suitable conditions for growth that ensure the maximum possible productivity of plants.
- Weekly field inspections to detect exotic pests and diseases associated with growing plants.
- · Harvesting at optimal maturity.

The PEQIAs are dedicated to monitoring, detecting and destroying any entry with quarantine pathogens that may have not been detected by laboratory tests. Plants in the post-quarantine areas that show unusual symptoms will be removed, samples taken to the SHL for examination and the remaining plants will be destroyed by autoclaving at 121 °C, 15 psi for 15–20 min (Annex 7) and buried in designated areas at the ICARDA premises.

Exchange of Genetic Resources

The Genetic Resources Section (GRS) is responsible for germplasm collection, rejuvenation (multiplication and regeneration), conservation, documentation and distribution. ICARDA holds, in trust with the ITPGRFA, a rich collection of more than 150,000 accessions of barley, wheat, lentil, chickpea, faba bean, grass pea landraces/genetic stocks and wild relatives, forage legumes (Medicago, Vicia and Trifolium, etc.) and range/ pasture species. New accessions are added annually, either from organized joint collecting missions or from researchers and partners inside and outside ICARDA. Within its routine genebank activities, all accessions are conserved in active and base collections and safety duplication is performed. Moreover, all samples that are to be distributed or acquired are cleaned of quarantine seed-borne pests. These accessions are also tested and cleaned after each cycle of multiplication or regeneration. Seed health test results are included in the genebank database, and the information is used for further distribution of seeds from the genebank without additional testing.

Exchange of Microbial Genetic Resources

The ICARDA Genebank holds over 1,380 accessions of *Rhizobium* spp. (microbial genetic resources) collected from food and forage legume crops in different countries. Production and exchange of *Rhizobium* is handled by the ICARDA GRS. *Rhizobia* isolates are provided to users upon request. Special quality control and quarantine measures are in place to ensure safe movement of the Rhizobium genetic resources.

Seed Production for International Nurseries

The International Nursery (IN) platform at ICARDA is operated by the Seed Section and the legume and cereal breeding programs, all within ICARDA's Biodiversity and Integrated Genetic Management Program (BIGMP). IN is responsible for healthy seed production and the distribution of elite breeding germplasm for testing and selection by cooperators in the ICARDA mandated areas and beyond. Seed production and distribution are research- and serviceoriented activities that benefit a wide range of national and international cooperating institutions which maintain active breeding programs for wheat (bread and durum), barley (food, forage and malt), chickpea, lentil, faba bean and forage crops. The seed production activities are currently carried out at the American University Research and Educational Center located in the Beka'a Valley of Lebanon. The center is fully equipped with a seed science and technology and data management staff, in addition to the necessary crop management and postharvest seed operation facilities, which include 25 ha of quality

land, agriculture machinery, irrigation system, seed cleaning, sterilization and treatment, storage, packaging and distribution. The seed production process is monitored by an independent SHL under BIGMP in coordination with the quarantine systems of the host countries in which ICARDA operates. Samples of the trial menus and field books for different crops, which are updated every year, can be downloaded from the file below:

http://indms.icarda.org/user/login



Figure 1. ICARDA quarantine monitoring and clearance facilities



Figure 2. International Nursery seed production, packaging and dispatch

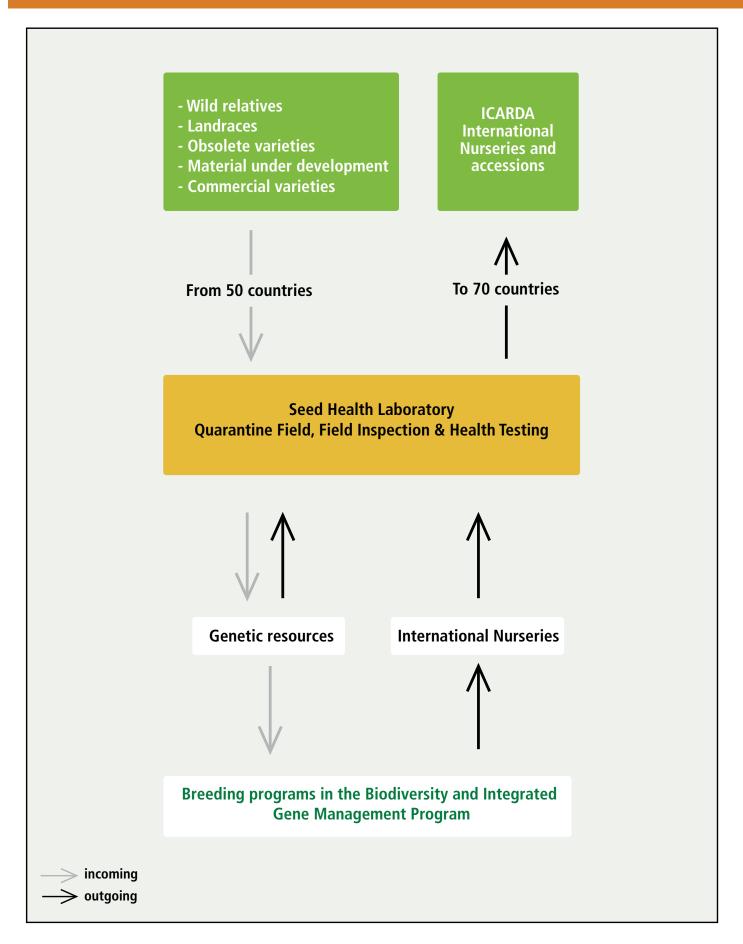


Figure 3. Movement of genetic resources and breeding lines to and from ICARDA

Activity	F	Responsibilit	ies
Identification of entries for seed production from material under development	netic ts		nal ss
Seed production, processing, storage, distribution and data collection	rs/Genet	urce	nternational Nurseries
Data processing, analysis and sharing	Crop breeders/Genetic resource scientists	ic resol entists	Inte N
Identification of entries for rejuvenation of germplasm for conservation and distribution	Crop k reso	Genet	
Quarantine monitoring and clearance		ealth Labora arantine Fie	

Figure 4. Institutional arrangements for germplasm handling within ICARDA

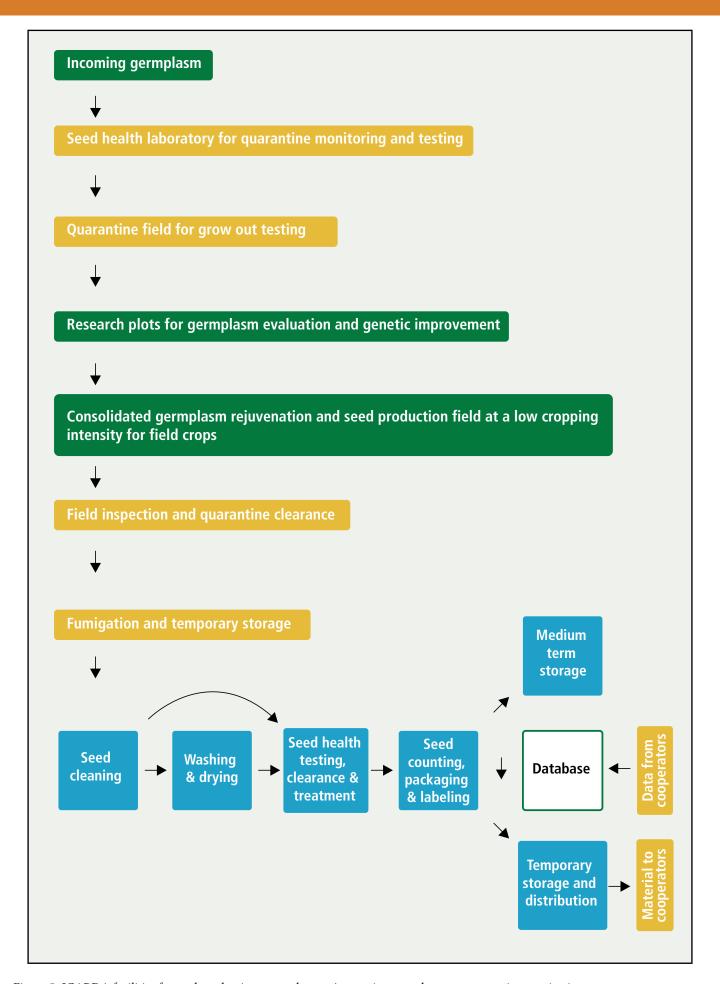


Figure 5. ICARDA facilities for seed production, germplasm rejuvenation, post-harvest, quarantine monitoring, clearance and distribution

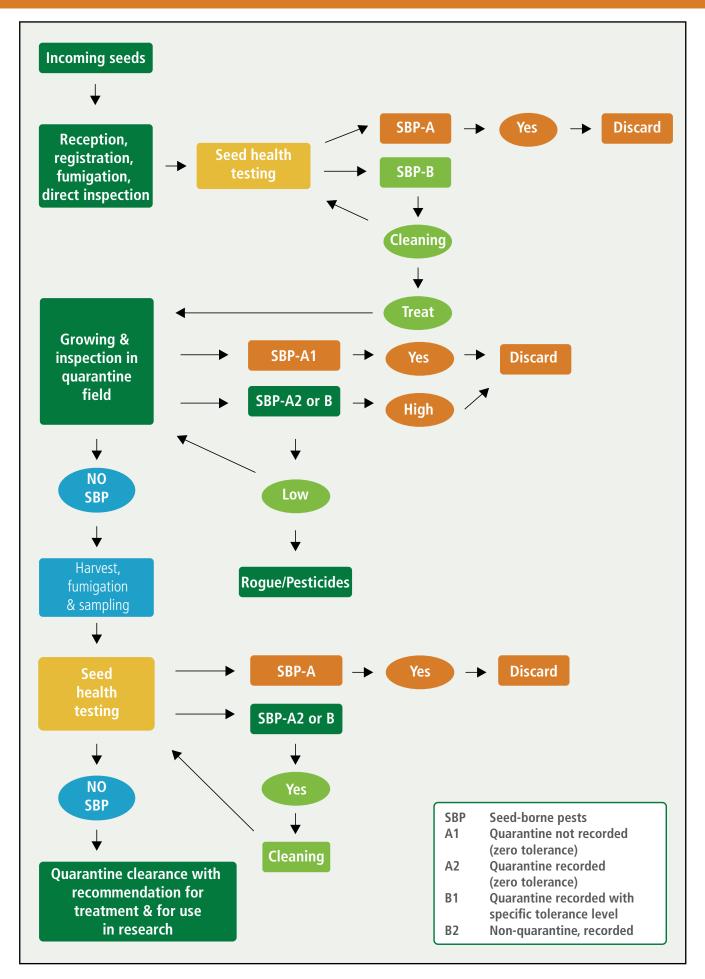


Figure 6. Flow chart for progress of incoming seeds to ICARDA research platforms

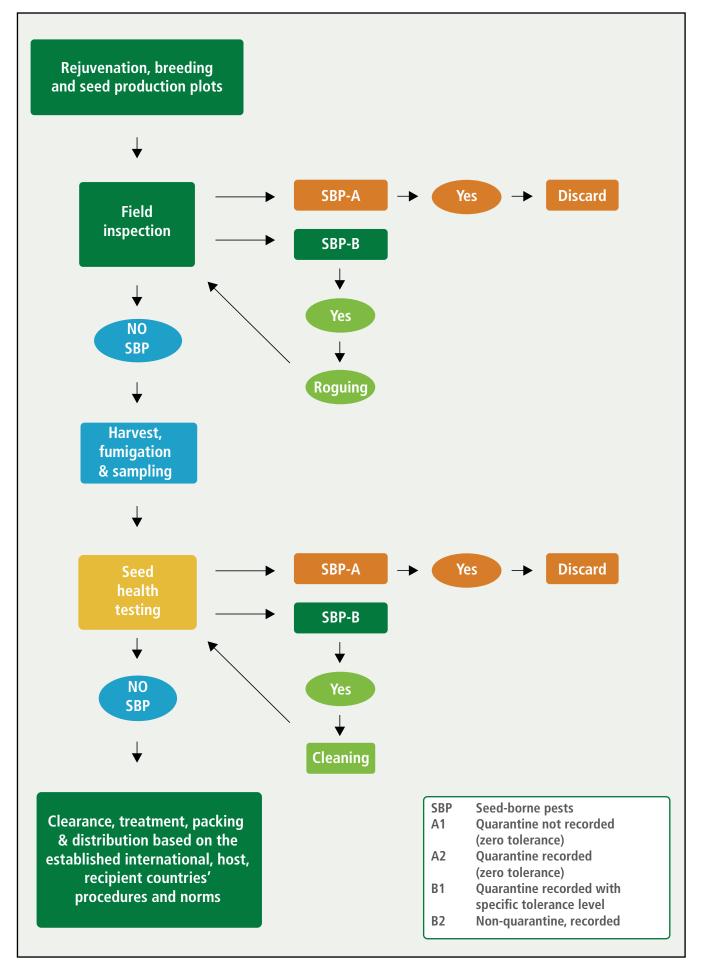


Figure 7. Flow chart progress of for outgoing seeds from ICARDA to collaborators

Table 1. Quarantine seed-borne pests and their detection methods

Crop/Pests	Common name	Detection methods	Category*
WHEAT			
Barley stripe mosaic virus	Barley stripe mosaic	ELISA or TBIA**	A2
Wheat streak mosaic virus	Wheat streak mosaic	ELISA or TBIA	A2
Pseudomonas syringae pv. atrofaciens	Basal glum rot	Agar plate and slide agglutination tests	A2
Xanthomonas translucens pv. undulosa	Black chaff, leaf streak	Agar plate and slide agglutination tests	A2
Claviceps purpurea	Ergot	Direct inspection	A1
Cochliobolus sativus (Anamorph: Bipolaris sorokiniana)	Spot blotch	Freezing blotter test	A2
Fusarium graminearum	Fusarium head blight	Freezing blotter test or agar plate test	A1
Magnaporthe oryzae (Anamorph: Pyricularia oryzae)	Wheat blast	Agar plate test	A1
Phaeosphaeria nodorum (Anamorph: Stagonospora nodorum)	Septoria glume blotch	Agar plate test	A2
Pyrenophora tritici-repentis	Tan spot	Freezing blotter test	A2
Tilletia controversa	Dwarf bunt	Centrifuge washing test	A1
Tilletia indica	Karal bunt	Centrifuge washing test	A1
Tilletia tritici & Tilletia laevis	Common bunt	Centrifuge washing test	A2
Urocystis agropyri	Flag smut	Centrifuge washing test	A2
Ustilago tritici	Loose smut	Centrifuge washing test	A2
Alternaria spp., Cldosporium spp., Fusarium spp., Cochliobolus sativus	Black point	Freezing blotter test or agar plate test	A2
Rhyzopertha dominica	Lesser grain borer	Direct inspection	A2
Sitophilus granarius	Granary weevil	Direct inspection	A2
Tribolium castaneum	Red flour beetle	Direct inspection	A2
Tribolium confusum	Confused flour beetle	Direct inspection	A2
Trogoderma granarium	Khapra beetle	Direct inspection	A2
Anguina tritici	Seed gall nematodes	Nematode extraction test	A2
BARLEY			
Barley stripe mosaic virus	Barley stripe mosaic	ELISA or TBIA	A2
Pseudomonas syringae pv. atrofaciens	Basal glum rot	Agar plate and slide agglutination tests	A2
Xanthomonas translucens pv. undulosa	Black chaff, leaf streak	Agar plate and slide agglutination tests	A2
Alternaria spp., Cldosporium spp., Fusarium spp., Cochliobolus sativus	Black point	Freezing blotter test or agar plate test	B2
Bipolaris sorokiniana	Spot blotch	Freezing blotter test	A2
Claviceps purpurea	Ergot	Direct inspection	A1
Drechslera graminea	Barley stripe	Freezing blotter test	A2
Drechslera teres f.sp. maculata	Net blotch	Freezing blotter test	A2
Fusarium avenaceum, Fusarium culmorum	Foot & root rot	Freezing blotter test or agar plate test	A2
Fusarium graminearum	Fusarium head blight, leaf blight	Freezing blotter test or agar plate test	A1
Phaeosphaeria nodorum (Anamorph: Stagonospora nodorum)	Septoria glume blotch	Agar plate test	A2
Pyrenophora tritici-repentis	Barley leaf stripe	Freezing blotter test	A2

Table 1 cont'd

Ustilago hordei Covered smut Embryo extraction test A2 Rhyzopertha dominica Lesser grain bore Direct inspection A2 Rivipophilus granarius Granary weevil Direct inspection A2 Tribolium castaneum Red flour beetle Direct inspection A2 Tribolium castaneum Red flour beetle Direct inspection A2 Tribolium castaneum Red flour beetle Direct inspection A2 Tribolium castaneum Khabra beetle Direct inspection A2 Tribolium confusum Confused flour beetle Direct inspection A2 Tribolium confusum Nematode extraction test A2 Arguina tritici Seed gall nematode Nematode extraction test A2 Tribolium sosic virus Rean yellow mosaic ELISA or TBIA A2 Cucumber mosaic virus Bean yellow mosaic ELISA or TBIA A2 Cucumber mosaic virus Pea seed-borne mosaic ELISA or TBIA A2 Alternaria alternata Alternaria blight Freezing blotter test or agar plate test A2 Alternaria dilernata Alternaria blight Freezing blotter test or agar plate test A2 Botrytis cinerea Gray mold Agar plate test A2 Cucumber mosaic virus Cowpea seed beetle Direct inspection A2 Cucumber mosaic virus A2 Cucumber mosaic virus Dodder Direct inspection A2 Cucumber mosaic virus A2 Bean yellow mosaic virus Bean yellow mosaic ELISA or TBIA A2 Cucumber mosaic A2 Cucumber mosaic A2 Cucumber wosaic Balla fla mosaic ELISA or TBIA A2 Cucumber wosaic Balla fla mosaic ELISA or TBIA A2 Cucumber wosaic Balla fla mosaic ELISA or TBIA A2 Cucumber wosaic Balla fla mosaic ELISA or TBIA A2 Cucumber wosaic ELISA or TBIA A2 Cucumber mosaic Cucumber wosaic ELISA or TBIA A2 Cucumber mosaic virus Broad bean stain virus Broad bean mottle ELISA or TBIA A2 Cucumber mosaic virus Broad bean mottle ELISA or TBIA A2 Cucumber mosaic virus Broad bean mottle ELISA or TBIA A2 Cucumber mosaic virus Broad bean mottle ELISA or TBIA A2 Cucumber mosaic virus Broad bean mottle ELISA or TBIA A2 Cucumber mosaic virus Broad bean mottle ELISA or TBIA A2 Cucumber mosaic virus Broad bean mottle ELISA or TBIA A2 Cucumber mosaic vi	Crop/Pests	Common name	Detection methods	Category*
Losse smut Embryo extraction test A2	Rhyncosporium commune (Synonym: R. secalis)	Barley scald	Agar plate test	A2
Rhyzopertha dominica Lesser grain borer Direct inspection A2 Tribolium castaneum Red flour beetle Direct inspection A2 Tribolium confusum Confusum Confusum Khabra beetle Direct inspection A2 Trogoderma granarium Khabra beetle Direct inspection A2 Arguina tritici Seed gall nematode Nematode extraction test A2 Arguina tritici Seed gall nematode Nematode extraction test A2 Arguina tritici Seed gall nematode Nematode extraction test A2 Arguina tritici Seed gall nematode Nematode extraction test A2 CHICKPEA A1 A1 A1 A1 A2 Bean yellow mosaic virus Bean yellow mosaic ELISA or TBIA A2 Bean yellow mosaic virus Bean yellow mosaic ELISA or TBIA A2 Cucumber mosaic virus Cucumber mosaic ELISA or TBIA A2 A2 A1 A1 A1 A2 A2 A1 A1 A2 A	Ustilago hordei	Covered smut	Centrifuge washing test	A2
Strophilus granarius Granary weevil Direct inspection A2 Tribolium castaneum Red flour beetle Direct inspection A2 Tribolium confusum Conf	Ustilago nuda	Loose smut	Embryo extraction test	A2
Tribolium castaneum Confused flour beetle Direct inspection A2 Tribolium confusum Confused flour beetle Direct inspection A2 Trogoderma granarium Ababra beetle Direct inspection A2 Alfalfa mosaic virus Alfalfa mosaic Alternaria blight Freezing blotter test or agar plate test B1 Didymella rabiei (Anamorph: Ascochyta rabiei) Ascochyta blight Agar plate test A2 Botrytis cinerea Gray mold Agar plate test A2 Botrytis cinerea Gray mold Agar plate test or agar plate test B1 Cuscustua spp. Dodder Direct inspection A2 Callosobruchus maculatus Cowpea seed beetle Direct inspection A2 A2 Bean yellow mosaic virus Bean yellow mosaic ELISA or TBIA A2 Bean yellow mosaic virus Bean yellow mosaic ELISA or TBIA A2 Broad bean stain virus Broad bean stain Broad bean mottle ELISA or TBIA A2 Broad bean stain Broad bean stain Alfalfa fabae (Ascochyta fabae) Ascochyta blight Agar plate test A2 Broad bean mottle virus Cucumber mosaic ELISA or TBIA A2 Broad bean stain Broad bean st	Rhyzopertha dominica	Lesser grain borer	Direct inspection	A2
Tribolium confusum Confusum Khabra beetle Direct inspection A2 Trogoderma granarium Khabra beetle Direct inspection A2 Anguina trifici Seed gall nematode Nematode extraction test A2 CHICKPEA Alfalfa mosaic virus Bean yellow mosaic virus Bean yellow mosaic virus Cucumber mosaic virus Cucumber mosaic virus Pea seed-borne mosaic ELISA or TBIA A2 Alternaria alternata Alternaria alternata Alternaria alternata Alternaria alternata Alternaria blight Freezing blotter test or agar plate test B1 Didymella rabici (Anamorph: Ascochyta rabici) Ascochyta blight Agar plate test A2 Botrytis cinerea Gray mold Agar plate test A2 Brasium oxysporum f.sp. ciceri Fusarium wilt Freezing blotter test or agar plate test B1 Clascuta spp. Dodder Direct inspection A2 Callosobruchus maculatus Cowpea seed beetle Direct inspection A2 Bean yellow mosaic virus Bean yellow mosaic ELISA or TBIA A2 Bean yellow mosaic virus Bean yellow mosaic ELISA or TBIA A2 Bean yellow mosaic virus Bean yellow mosaic ELISA or TBIA A2 Broad bean stain virus Broad bean stain virus Broad bean stain ELISA or TBIA A2 Broad bean montle virus Broad bean montle virus Cucumber mosaic virus Pea seed-borne mosaic virus Pea seed-borne mosaic CHISA or TBIA A2 Didymella fabae (Ascochyta fabae) Ascochyta blight Agar plate test A2 Botrytis cinerea, Botrytis fabae, B, fabiopsis Chocolate spot Agar plate test A2 Botrytis cinerea, Botrytis fabae, B, fabiopsis Chocolate spot Agar plate test A2 Botrytis cinerea, Botrytis fabae, B, fabiopsis Chocolate spot Agar plate test A2 Botrytis cinerea, Botrytis fabae, B, fabiopsis Chocolate spot Agar plate test A2 Botrytis cinerea, Botrytis fabae, B, fabiopsis Chocolate spot Agar plate test A2 Botrytis cinerea, Botrytis fabae, B, fabiopsis Chocolate spot Agar plate test A2 Botrytis cinerea, Botrytis fabae, B, fabiopsis Chocolate spot Agar plate test A2 Botrytis cinerea, Botrytis fabae, B, fabiopsis Chocolate spot Agar plate test A2 Botrytis cinerea, Botrytis fabae, B, fabiopsis Chocolate spot Agar plate test A2 Botrytis cinerea, Botrytis fabae	Sitophilus granarius	Granary weevil	Direct inspection	A2
Trogoderma granarium Khabra beetle Direct inspection A2 Anguina tritici Seed gall nematode Nematode extraction test A2 CHICKPEA Alfalfa mosaic ELISA or TBIA A2 Bean yellow mosaic virus Bean yellow mosaic ELISA or TBIA A2 Cucumber mosaic virus Pea seed-borne mosaic ELISA or TBIA A2 Alternaria alternata Alternaria blight Freezing blotter test or agar plate test B1 Didymella rabiei (Anamorph: Ascochyta rabiei) Ascochyta blight Agar plate test A2 Eusarium oxysporum f.sp. ciceri Fusarium wilt Freezing blotter test or agar plate test B1 Cuscuta spp. Dodder Direct inspection A2 Alfalfa mosaic ELISA or TBIA A2 A2 Aternaria alternata Alternaria blight Freezing blotter test or agar plate test A2 Cucumber mosaic virus Fusarium wilt Freezing blotter test or agar plate test B1 Cuscuta spp. Dodder Direct inspection A2 Callosobruchus maculatus Cowpea seed beetle Direct inspection A2 ELISA or TBIA A2 Bean yellow mosaic virus Bean yellow mosaic ELISA or TBIA A2 Bean yellow mosaic virus Broad bean stain ELISA or TBIA A2 Broad bean stain virus Broad bean stain ELISA or TBIA A2 Broad bean motite virus Broad bean motite ELISA or TBIA A2 Cucumber mosaic virus Pea seed-borne mosaic ELISA or TBIA A2 Didymella afabae (Ascochyta fabae) Ascochyta blight Agar plate test A2 Botrytis cinerea, Botrytis fabae, Ascochyta blight Agar plate test A2 Botrytis cinerea, Botrytis fabae, Ascochyta blight Agar plate test A2 Botrytis cinerea, Botrytis fabae, Based beath B1 Frusarium spp. Wilt Freezing blotter test or agar plate test B2 Bruchus spp. Cowpea seed beetle Direct inspection A2 Callosobruchus spp. Dodder Direct inspect	Tribolium castaneum	Red flour beetle	Direct inspection	A2
Anguina tritici Seed gall nematode Nematode extraction test A2 CHICKPEA Alfalfa mosaic virus Bean yellow mosaic virus Bean yellow mosaic virus Bean yellow mosaic virus Bean yellow mosaic ELISA or TBIA A2 Cucumber mosaic virus Pea seed-borne mosaic ELISA or TBIA A2 Alternaria alternata Alternaria blight Preezing blotter test or agar plate test B1 Didymella rabiei (Anamorph: Ascochyta rabiei) Ascochyta blight Agar plate test A2 Botrytis cinerea Gray mold Agar plate test B1 Didymella rabiei (Anamorph: Ascochyta rabiei) Ascochyta blight Preezing blotter test or agar plate test B1 Didymella rabiei (Anamorph: Ascochyta rabiei) Ascochyta blight Agar plate test A2 Botrytis cinerea Gray mold Agar plate test B1 Cuscuta spp. Dodder Direct inspection A2 Callosobruchus maculatus Cowpea seed beetle Direct inspection A2 Bean yellow mosaic virus Bean yellow mosaic ELISA or TBIA A2 Bean yellow mosaic virus Broad bean mottle virus Broad bean mottle virus Broad bean mottle virus Pea seed-borne mosaic ELISA or TBIA A2 Didymella fabae (Ascochyta fabae) Ascochyta blight Agar plate test A2 Didymella fabae (Ascochyta fabae) Ascochyta blight Agar plate test A2 Didymella fabae (Ascochyta fabae) Ascochyta blight Agar plate test A2 Didymella fabae, B fabiopsis Chocolate spot Agar plate test B1 B1 Broad bean stain plate test B2 Broad bean stain B1 Broad bean yellow mosaic B1	Tribolium confusum	Confused flour beetle	Direct inspection	A2
CHICKPEA Alfalfa mosaic virus Bean yellow mosaic virus Bean yellow mosaic ELISA or TBIA A2 Cucumber mosaic virus Pea seed-borne mosaic Clustin servins Alternaria blight Didymella rabiei (Anamorph: Ascochyta rabiei) Didymella rabiei (Anamorph: Ascochyta rabiei) Didymella rabiei (Anamorph: Ascochyta rabiei) Ascochyta blight Agar plate test A2 Botrytis cinerea Gray mold Agar plate test A2 Cuscuta spp. Dodder Direct inspection A2 Callsosbruchus maculatus Cowpea seed beetle Direct inspection A2 FABA BEAN Alfalfa mosaic FILISA or TBIA A2 Agar plate test A2 Didymella rabiei (Anamorph: Ascochyta rabiei) B1 Cowpea seed beetle Direct inspection A2 Callsosbruchus maculatus Cowpea seed beetle Direct inspection A2 FABA BEAN Alfalfa mosaic ELISA or TBIA A2 Bean yellow mosaic virus Bean yellow mosaic ELISA or TBIA A2 ELISA or TBIA A2 Cucumber mosaic virus Broad bean mottle virus Broad bean mottle virus Pea seed-borne mosaic ELISA or TBIA A2 Cucumber mosaic virus Pea seed-borne mosaic ELISA or TBIA A2 Cucumber mosaic virus Pea seed-borne mosaic ELISA or TBIA A2 Didymella fabae (Ascochyta fabae) Ascochyta blight Agar plate test A2 Didymella fabae (Ascochyta fabae) Ascochyta blight Agar plate test A2 Didymella fabae (Ascochyta fabae) Ascochyta blight Agar plate test A2 Collectorichum lindemuthianum Anthracnose Agar plate test B1 Cucumber mosaic Cucumber mosaic Direct inspection A2 Collectorichum spp. Cowpea seed beetle Direct inspection A2 Corbanche & Phelipanche spp. Bean seed beetle Direct inspection A2 Cucumber mosaic Cucumber mosaic ELISA or TBIA A2 Bardyellow mosaic Alfalfa mosaic ELISA or TBIA A2 Bardyellow mo	Trogoderma granarium	Khabra beetle	Direct inspection	A2
Alfalfa mosaic virus Bean yellow mosaic virus Cucumber mosaic ELISA or TBIA A2 Pea seed-borne mosaic virus Pea seed-borne mosaic ELISA or TBIA A2 Pea seed-borne mosaic virus Pea seed-borne mosaic ELISA or TBIA A2 Alternaria alternata Alternaria blight Freezing blotter test or agar plate test B1 Dudymella rabiei (Anamorph: Ascochyta rabiei) Botrytis cinerea Gray mold Agar plate test A2 Botrytis cinerea Gray mold Agar plate test A2 Fusarium oxysporum f.sp. ciceri Fusarium wilt Freezing blotter test or agar plate test B1 Cuscuta spp. Dodder Direct inspection A2 Callosobruchus maculatus Cowpea seed beetle Direct inspection A2 FABA BEAN Alfalfa mosaic ELISA or TBIA A2 Bean yellow mosaic virus Bean yellow mosaic ELISA or TBIA A2 Broad bean stain virus Broad bean mottle virus Broad bean mottle virus Cucumber mosaic virus Broad bean mottle ELISA or TBIA A2 Didymella fabae (Ascochyta fabae) Ascochyta blight Agar plate test A2 Botrytis cinerea, Agar plate test A2 Broad bean mottle virus Cucumber mosaic virus Pea seed-borne mosaic BliSA or TBIA A2 Botrytis cinerea, Botrytis fabae, B. fabiopsis Chocolate spot Agar plate test A2 Botrytis cinerea, Botrytis fabae, B. fabiopsis Chocolate spot Agar plate test B1 Fusarium spp. Wilt Freezing blotter test or agar plate test B1 Fusarium spp. Bean seed beetle Direct inspection A2 Callosobruchus spp. Cowpea seed beetle Direct inspection A2 Direct inspection A2 Corobanche & Phelipanche spp. Broomrape Direct inspection A2 Direct inspection A2 Cucuta spp. Dodder Direct inspection A2 Direct inspection A2 Corobanche & Phelipanche spp. Broomrape Direct inspection A2 Direct inspection A2 Baroad bean yellow mosaic ELISA or TBIA A2 Baroad bean stain virus Broad bean stain virus Broad bean stain virus Broad bean stain virus	Anguina tritici	Seed gall nematode	Nematode extraction test	A2
Bean yellow mosaic virus Bean yellow mosaic Cucumber mosaic virus Cucumber mosaic ELISA or TBIA A2 Pea seed-borne mosaic virus Pea seed-borne mosaic ELISA or TBIA A2 Alternaria alternata Alternaria blight Freezing blotter test or agar plate test B1 Didymella rabiei (Anamorph: Ascochyta rabiei) Ascochyta blight Agar plate test A2 Fusarium oxysporum f.sp. ciceri Fusarium wilt Freezing blotter test or agar plate test A2 Fusarium oxysporum f.sp. ciceri Fusarium wilt Freezing blotter test or agar plate test A2 Fusarium oxysporum f.sp. ciceri Au Au Au Bean yellow mosaic virus Fusarium oxic virus Bean yellow mosaic Au Au Cucumber mosaic ELISA or TBIA Au Au Au Au Au Au Au Au Au	CHICKPEA			
Cucumber mosaic virus Cucumber mosaic ELISA or TBIA A2 Pea seed-borne mosaic virus Pea seed-borne mosaic ELISA or TBIA A2 Alternaria alternata Alternaria blight Freezing blotter test or agar plate test B1 Didymella rabiei (Anamorph: Ascochyta rabiei) Ascochyta blight Agar plate test A2 Botrytis cinerea Gray mold Agar plate test A2 Fusarium oxysporum f.sp. ciceri Fusarium wilt Freezing blotter test or agar plate test B1 Cuscuta spp. Dodder Direct inspection A2 Callosobruchus maculatus Cowpea seed beetle Direct inspection A2 FABA BEAN Alfalfa mosaic ELISA or TBIA A2 Bean yellow mosaic virus Bean yellow mosaic ELISA or TBIA A2 Broad bean stain virus Broad bean mottle ELISA or TBIA A2 Broad bean mottle virus Cucumber mosaic ELISA or TBIA A2 Cucumber mosaic virus Pea seed-borne mosaic ELISA or TBIA A2 Didymella fabae (Ascochyta fabae) Ascochyta blight <td< td=""><td>Alfalfa mosaic virus</td><td>Alfalfa mosaic</td><td>ELISA or TBIA</td><td>A2</td></td<>	Alfalfa mosaic virus	Alfalfa mosaic	ELISA or TBIA	A2
Pea seed-borne mosaic virus Alternaria alternata Alternaria blight Freezing blotter test or agar plate test Alternaria alternata Alternaria blight Agar plate test Alz Botrytis cinerea Gray mold Agar plate test Alz Fusarium oxysporum f.sp. ciceri Fusarium wilt Freezing blotter test or agar plate test Bl Cuscula spp. Dodder Direct inspection Alz Callosobruchus maculatus Cowpea seed beetle Direct inspection Alfalfa mosaic virus Bean yellow mosaic virus Broad bean mottle virus Broad bean mottle virus Broad bean mottle virus Broad bean mottle virus Beas esed-borne mosaic virus Pea seed-borne mosaic Botrytis cinerea, Botrytis fabae, B. fabiopsis Chocolate spot Agar plate test Alz Bottytis cinerea, Botrytis fabae, B. fabiopsis Chocolate spot Altracnose Agar plate test Bl Fusarium spp. Wilt Freezing blotter test or agar plate test Bl Diryelnchus spp. Bean seed beetle Direct inspection Alz Callosobruchus spp. Bean seed beetle Direct inspection Alz Callosobruchus spp. Bean seed beetle Direct inspection Alz Callosobruchus fipsaci, D. gigas Stem nematodes Nematode extraction Alz Corobanche & Phelipanche spp. Dodder Direct inspection Alz Cuscuta spp. Dodder Direct inspection Alz Cuscuta spp. Direct inspection Alz Cuscuta spp. Direct inspection Alz Direct inspection Alz Cuscuta spp. Direct inspection Alz	Bean yellow mosaic virus	Bean yellow mosaic	ELISA or TBIA	A2
Alternaria alternata Alternaria blight Freezing blotter test or agar plate test A2 Botrytis cinerea Gray mold Agar plate test A2 Fusarium oxysporum f.sp. ciceri Fusarium wilt Freezing blotter test or agar plate test B1 Cuscuta spp. Dodder Direct inspection A2 Callosobruchus maculatus Cowpea seed beetle Direct inspection A2 FABA BEAN A1falfa mosaic ELISA or TBIA A2 Bean yellow mosaic virus Broad bean mottle virus Broad bean mostile virus Broad bean mostile virus Pea seed-borne mosaic Cucumber mosaic virus Pea seed-borne mosaic Collumber inspection A2 Collumber inspection A2 Didymella fabae (Ascochyta fabae) Botrytis cinerea, Botrytis fabae, B. fabiopsis Collectrichum lindemuthianum Anthracnose Bruchus spp. Bean seed beetle Direct inspection A2 Cuculis precipination A2 Collectrichum lindemuthianum Anthracnose Bean seed beetle Direct inspection A2 Cuclalosobruchus spp. Bean seed beetle Direct inspection A2 Cuclalosobruchus dipsaci, D. gigas Stem nematodes Nematode extraction A2 Cuclustia spp. Broodhea Phelipanche spp. Broomrape Direct inspection A2 Cuclustia spp. Dodder Direct inspection A2 Cuclustia sp	Cucumber mosaic virus	Cucumber mosaic	ELISA or TBIA	A2
Didymella rabiei (Anamorph: Ascochyta rabiei) Botrytis cinerea Gray mold Gray mold Agar plate test A2 Fusarium oxysporum f.sp. ciceri Fusarium wilt Freezing blotter test or agar plate test B1 Cuscuta spp. Dodder Direct inspection A2 Callosobruchus maculatus Cowpea seed beetle Direct inspection A2 FABA BEAN Alfalfa mosaic ELISA or TBIA A2 Bean yellow mosaic virus Bean yellow mosaic ELISA or TBIA A2 Broad bean stain virus Broad bean stain Broad bean mottle virus Broad bean mottle ELISA or TBIA A2 Cucumber mosaic virus Pea seed-borne mosaic virus Pea seed-borne mosaic virus Pea seed-borne mosaic virus Pea seed-borne mosaic virus Ascochyta fabae) Botrytis cinerea, Botrytis fabae, B. fabiopsis Chocolate spot Colletotrichum lindemuthianum Anthracnose Agar plate test B1 Bruchus spp. Wilt Freezing blotter test or agar plate test B2 Bruchus spp. Cowpea seed beetle Direct inspection A2 Cucletotrichus spp. Cowpea seed beetle Direct inspection A2 Callosobruchus spp. Cowpea seed beetle Direct inspection A2 Callosobruchus spp. Cowpea seed beetle Direct inspection A2 Collostorichus dipsaci, D. gigas Stem nematodes Nematode extraction A2 Corobanche & Phelipanche spp. Broomrape Direct inspection A2 Cucuta spp. Dodder Direct inspection A2 Cucuta spp. Dodder Direct inspection A2 Corobanche & Phelipanche spp. Broomrape Direct inspection A2 Cucuta spp. Dodder Direct inspection A2 Cucuta spp. Direct inspection A2 Cucuta spp. Dodder Direct inspection A2 Cucuta spp. Dodder Direct inspectio	Pea seed-borne mosaic virus	Pea seed-borne mosaic	ELISA or TBIA	A2
Botrytis cinerea Gray mold Agar plate test A2 Fusarium oxysporum f.sp. ciceri Fusarium wilt Freezing blotter test or agar plate test B1 Cuscuta spp. Dodder Direct inspection A2 Callosobruchus maculatus Cowpea seed beetle Direct inspection A2 FABA BEAN Alfalfa mosaic virus Bean yellow mosaic virus Bean yellow mosaic ELISA or TBIA A2 Broad bean stain virus Broad bean mottle ELISA or TBIA A2 Broad bean mottle virus Broad bean mottle ELISA or TBIA A2 Cucumber mosaic virus Pea seed-borne mosaic ELISA or TBIA A2 Didymella fabae (Ascochyta fabae) Ascochyta blight Agar plate test A2 Colletotrichum lindemuthianum Anthracnose Agar plate test B1 Broad beans pp. Wilt Freezing blotter test or agar plate test B2 Bruchus spp. Bean seed beetle Direct inspection A2 Corbanche & Phelipanche spp. Broomrape Direct inspection A2 Corbanche & Phelipanche spp. Broomrape Direct inspection A2 Cucust Sponda plate falsa or TBIA A2 Corbanche & Phelipanche spp. Broomrape Direct inspection A2 Corbanche & Phelipanche spp. Broomrape Direct inspection A2 Cucusta spp. Broomrape Direct inspection A2 Corbanche & Phelipanche spp. Broomrape Direct inspection A2 Cucusta spp. Broomrape Dir	Alternaria alternata	Alternaria blight	Freezing blotter test or agar plate test	B1
Fusarium oxysporum f.sp. ciceri Fusarium wilt Freezing blotter test or agar plate test B1 Cuscuta spp. Dodder Direct inspection A2 Callosobruchus maculatus Cowpea seed beetle Direct inspection A2 FABA BEAN Alfalfa mosaic ELISA or TBIA A2 Bean yellow mosaic virus Broad bean stain virus Broad bean mottle virus Broad bean mottle virus Cucumber mosaic virus Pea seed-borne mosaic virus Pea seed-borne mosaic virus Pea seed-borne mosaic virus Pea seed-borne mosaic Callotorichum lindemuthianum Anthracnose Agar plate test A2 Colletotrichum lindemuthianum Anthracnose Agar plate test B1 Fusarium spp. Bean seed beetle Direct inspection A2 Callosobruchus spp. Cowpea seed beetle Direct inspection A2 Callosobruchus spp. Cowpea seed beetle Direct inspection A2 Callosobruchus spp. Cowpea seed beetle Direct inspection A2 Callosobruchus spp. Dodder Direct inspection A2 Cucuta spp. Dodder Direct inspection A2 Cuscuta spp. Dodder Direct inspecti	Didymella rabiei (Anamorph: Ascochyta rabiei)	Ascochyta blight	Agar plate test	A2
Cuscuta spp. Dodder Direct inspection A2 Callosobruchus maculatus Cowpea seed beetle Direct inspection A2 FABA BEAN Alfalfa mosaic virus Alfalfa mosaic ELISA or TBIA A2 Bean yellow mosaic virus Bean yellow mosaic ELISA or TBIA A2 Broad bean stain virus Broad bean stain ELISA or TBIA A2 Broad bean mottle virus Broad bean mottle ELISA or TBIA A2 Cucumber mosaic virus Pea seed-borne mosaic ELISA or TBIA A2 Didymella fabae (Ascochyta fabae) Ascochyta blight Agar plate test A2 Botytis cinerea, Botrytis fabae, B. fabiopsis Chocolate spot Agar plate test B1 Fusarium spp. Wilt Freezing blotter test or agar plate test B2 Bruchus spp. Cowpea seed beetle Direct inspection A2 Callosobruchus dipsaci, D. gigas Stem nematodes Nematode extraction A2 Cuscuta spp. Dodder Direct inspection A2 Cuscuta spp. Dodder Direct inspection A2 LENTIL Alfalfa mosaic virus Bean yellow mosaic ELISA or TBIA A2 Broad bean stain virus Broad bean stain ELISA or TBIA A2 Broad bean stain virus Broad bean stain ELISA or TBIA A2 Broad bean stain virus Broad bean stain ELISA or TBIA A2 Broad bean stain virus Broad bean stain ELISA or TBIA A2 Broad bean stain virus Broad bean stain ELISA or TBIA A2 Broad bean stain virus Broad bean stain ELISA or TBIA A2 Broad bean stain virus Broad bean stain ELISA or TBIA A2	Botrytis cinerea	Gray mold	Agar plate test	A2
Callosobruchus maculatus Cowpea seed beetle Direct inspection A2 FABA BEAN Alfalfa mosaic ELISA or TBIA A2 Bean yellow mosaic virus Bean yellow mosaic ELISA or TBIA A2 Broad bean stain virus Broad bean stain ELISA or TBIA A2 Broad bean mottle virus Broad bean mottle ELISA or TBIA A2 Cucumber mosaic virus Cucumber mosaic ELISA or TBIA A2 Cucumber mosaic virus Pea seed-borne mosaic ELISA or TBIA A2 Didymella fabae (Ascochyta fabae) Ascochyta blight Agar plate test A2 Botrytis cinerea, Botrytis fabae, B. fabiopsis Chocolate spot Anthracnose Agar plate test A2 Colletotrichum lindemuthianum Anthracnose Agar plate test or agar plate test B1 Fusarium spp. Wilt Freezing blotter test or agar plate test B2 Bruchus spp. Bean seed beetle Direct inspection A2 Callosobruchus spp. Cowpea seed beetle Direct inspection A2 Orobanche & Phelipanche spp. Broomrape Direct inspection A2 Cucuta spp. Dodder Direct inspection A2 Cucuta spp. Dodder Direct inspection A2 Cucuta spp. Dodder Direct inspection A2 ELISA or TBIA A2 Broad bean stain virus Bean yellow mosaic ELISA or TBIA A2 Broad bean stain virus Broad bean stain ELISA or TBIA A2	Fusarium oxysporum f.sp. ciceri	Fusarium wilt	Freezing blotter test or agar plate test	B1
FABA BEAN Alfalfa mosaic virus Bean yellow mosaic ELISA or TBIA A2 Bean yellow mosaic virus Broad bean stain ELISA or TBIA A2 Broad bean stain virus Broad bean mottle virus Broad bean mottle virus Cucumber mosaic ELISA or TBIA A2 Cucumber mosaic virus Cucumber mosaic ELISA or TBIA A2 Cucumber mosaic virus Pea seed-borne mosaic ELISA or TBIA A2 Didymella fabae (Ascochyta fabae) Ascochyta blight Agar plate test A2 Botrytis cinerea, Botrytis fabae, B. fabiopsis Chocolate spot Anthracnose Agar plate test B1 Fusarium spp. Wilt Freezing blotter test or agar plate test B2 Bruchus spp. Bean seed beetle Direct inspection A2 Callosobruchus spp. Cowpea seed beetle Direct inspection A2 Orobanche & Phelipanche spp. Broomrape Direct inspection A2 Cuscuta spp. Dodder Direct inspection A2 Cuscuta spp. Dodder Direct inspection A2 Cuscuta spp. Dodder Direct inspection A2 Cuscuta spp. Broomrape Direct inspection A2 Cuscuta spp. Dodder Direct inspection A2 Cuscuta spp. Dodder Direct inspection A2 Cuscuta spp. Broomrape Direct inspection A2 Cuscuta spp. Dodder Direct inspection A2 Cuscuta spp. Dodder Direct inspection A2 Cuscuta spp. Dodder Direct inspection A2 Cuscuta spp. Broomrape Direct inspection A2 Cuscuta spp. Dodder Direct inspection A2 Cuscuta spp. Broomrape Direct inspection A2 Cuscuta spp. Dodder D	Cuscuta spp.	Dodder	Direct inspection	A2
Alfalfa mosaic virus Bean yellow mosaic ELISA or TBIA A2 Broad bean stain virus Broad bean stain ELISA or TBIA A2 Broad bean stain virus Broad bean mottle ELISA or TBIA A2 Broad bean mottle virus Broad bean mottle ELISA or TBIA A2 Cucumber mosaic virus Cucumber mosaic ELISA or TBIA A2 Cucumber mosaic virus Pea seed-borne mosaic ELISA or TBIA A2 Pea seed-borne mosaic virus Pea seed-borne mosaic ELISA or TBIA A2 Didymella fabae (Ascochyta fabae) Ascochyta blight Agar plate test A2 Botrytis cinerea, Botrytis fabae, B. fabiopsis Chocolate spot Agar plate test A2 Colletotrichum lindemuthianum Anthracnose Agar plate test B1 Fusarium spp. Wilt Freezing blotter test or agar plate test B2 Bruchus spp. Cowpea seed beetle Direct inspection A2 Callosobruchus spp. Cowpea seed beetle Direct inspection A2 Ditylenchus dipsaci, D. gigas Stem nematodes Nematode extraction A2 Corobanche & Phelipanche spp. Broomrape Direct inspection A2 Cuscuta spp. Dodder Direct inspection A2 Cuscuta spp. Dodder Direct inspection A2 ELISA or TBIA A2 Bean yellow mosaic virus Bean yellow mosaic ELISA or TBIA A2 Bean yellow mosaic virus Broad bean stain ELISA or TBIA A2 Broad bean stain virus Broad bean stain ELISA or TBIA A2	Callosobruchus maculatus	Cowpea seed beetle	Direct inspection	A2
Bean yellow mosaic virus Broad bean stain virus Broad bean stain ELISA or TBIA A2 Broad bean mottle virus Broad bean mottle ELISA or TBIA A2 Cucumber mosaic virus Cucumber mosaic ELISA or TBIA A2 Pea seed-borne mosaic virus Pea seed-borne mosaic ELISA or TBIA A2 Didymella fabae (Ascochyta fabae) Ascochyta blight Agar plate test A2 Botrytis cinerea, Botrytis fabae, B. fabiopsis Chocolate spot Agar plate test A2 Colletotrichum lindemuthianum Anthracnose Agar plate test B1 Fusarium spp. Wilt Freezing blotter test or agar plate test B2 Bruchus spp. Cowpea seed beetle Direct inspection A2 Ditylenchus dipsaci, D. gigas Stem nematodes Nematode extraction A2 Corobanche & Phelipanche spp. Dodder Direct inspection A2 Cuscuta spp. Cuscuta spp. Direct inspection A3 Cuscuta spp. Cuscuta spp. Cuscuta spp. Direct inspect	FABA BEAN			
Broad bean stain virus Broad bean mottle ELISA or TBIA A2 Broad bean mottle virus Cucumber mosaic virus Cucumber mosaic virus Pea seed-borne mosaic ELISA or TBIA A2 Pea seed-borne mosaic virus Pea seed-borne mosaic ELISA or TBIA A2 Didymella fabae (Ascochyta fabae) Ascochyta blight Agar plate test A2 Botrytis cinerea, Botrytis fabae, B. fabiopsis Chocolate spot Agar plate test B1 Fusarium spp. Wilt Freezing blotter test or agar plate test B2 Bruchus spp. Bean seed beetle Direct inspection A2 Callosobruchus spp. Cowpea seed beetle Direct inspection A2 Ditylenchus dipsaci, D. gigas Stem nematodes Nematode extraction A2 Crobanche & Phelipanche spp. Broomrape Direct inspection A2 Cuscuta spp. Dodder Direct inspection A2 LENTIL Alfalfa mosaic virus Bean yellow mosaic virus Bean yellow mosaic ELISA or TBIA A2 Broad bean stain virus Broad bean stain ELISA or TBIA A2	Alfalfa mosaic virus	Alfalfa mosaic	ELISA or TBIA	A2
Broad bean mottle virus Cucumber mosaic virus Cucumber mosaic ELISA or TBIA A2 Pea seed-borne mosaic virus Pea seed-borne mosaic ELISA or TBIA A2 Didymella fabae (Ascochyta fabae) Ascochyta blight Agar plate test A2 Botrytis cinerea, Botrytis fabae, B. fabiopsis Chocolate spot Agar plate test A2 Colletotrichum lindemuthianum Anthracnose Agar plate test B1 Fusarium spp. Wilt Freezing blotter test or agar plate test B2 Bruchus spp. Bean seed beetle Direct inspection A2 Callosobruchus spp. Cowpea seed beetle Direct inspection A2 Ditylenchus dipsaci, D. gigas Stem nematodes Nematode extraction A2 Corobanche & Phelipanche spp. Broomrape Direct inspection A2 Cuscuta spp. Dodder Direct inspection A2 LENTIL Alfalfa mosaic virus Bean yellow mosaic ELISA or TBIA A2 Bean yellow mosaic virus Broad bean stain virus Broad bean stain ELISA or TBIA A2	Bean yellow mosaic virus	Bean yellow mosaic	ELISA or TBIA	A2
Cucumber mosaic virusCucumber mosaicELISA or TBIAA2Pea seed-borne mosaic virusPea seed-borne mosaicELISA or TBIAA2Didymella fabae (Ascochyta fabae)Ascochyta blightAgar plate testA2Botrytis cinerea, Botrytis fabae, B. fabiopsisChocolate spotAgar plate testA2Colletotrichum lindemuthianumAnthracnoseAgar plate testB1Fusarium spp.WiltFreezing blotter test or agar plate testB2Bruchus spp.Bean seed beetleDirect inspectionA2Callosobruchus spp.Cowpea seed beetleDirect inspectionA2Ditylenchus dipsaci, D. gigasStem nematodesNematode extractionA2Orobanche & Phelipanche spp.BroomrapeDirect inspectionA2Cuscuta spp.DodderDirect inspectionA2LENTILAlfalfa mosaic virusAlfalfa mosaicELISA or TBIAA2Bean yellow mosaic virusBean yellow mosaicELISA or TBIAA2Broad bean stain virusBroad bean stainELISA or TBIAA2	Broad bean stain virus	Broad bean stain	ELISA or TBIA	A2
Pea seed-borne mosaic virusPea seed-borne mosaicELISA or TBIAA2Didymella fabae (Ascochyta fabae)Ascochyta blightAgar plate testA2Botrytis cinerea, Botrytis fabae, B. fabiopsisChocolate spotAgar plate testA2Colletotrichum lindemuthianumAnthracnoseAgar plate testB1Fusarium spp.WiltFreezing blotter test or agar plate testB2Bruchus spp.Bean seed beetleDirect inspectionA2Callosobruchus spp.Cowpea seed beetleDirect inspectionA2Ditylenchus dipsaci, D. gigasStem nematodesNematode extractionA2Orobanche & Phelipanche spp.BroomrapeDirect inspectionA2Cuscuta spp.DodderDirect inspectionA2LENTILAlfalfa mosaic virusAlfalfa mosaicELISA or TBIAA2Bean yellow mosaic virusBean yellow mosaicELISA or TBIAA2Broad bean stain virusBroad bean stainELISA or TBIAA2	Broad bean mottle virus	Broad bean mottle	ELISA or TBIA	A2
Didymella fabae (Ascochyta fabae)Ascochyta blightAgar plate testA2Botrytis cinerea, Botrytis fabae, B. fabiopsisChocolate spotAgar plate testA2Colletotrichum lindemuthianumAnthracnoseAgar plate testB1Fusarium spp.WiltFreezing blotter test or agar plate testB2Bruchus spp.Bean seed beetleDirect inspectionA2Callosobruchus spp.Cowpea seed beetleDirect inspectionA2Ditylenchus dipsaci, D. gigasStem nematodesNematode extractionA2Orobanche & Phelipanche spp.BroomrapeDirect inspectionA2Cuscuta spp.DodderDirect inspectionA2LENTILAlfalfa mosaic virusAlfalfa mosaicELISA or TBIAA2Bean yellow mosaic virusBean yellow mosaicELISA or TBIAA2Broad bean stain virusBroad bean stainELISA or TBIAA2	Cucumber mosaic virus	Cucumber mosaic	ELISA or TBIA	A2
Botrytis cinerea, Botrytis fabae, B. fabiopsis Chocolate spot Agar plate test A2 Colletotrichum lindemuthianum Anthracnose Agar plate test B1 Fusarium spp. Wilt Freezing blotter test or agar plate test B2 Bruchus spp. Bean seed beetle Direct inspection A2 Callosobruchus spp. Cowpea seed beetle Direct inspection A2 Ditylenchus dipsaci, D. gigas Stem nematodes Nematode extraction A2 Orobanche & Phelipanche spp. Broomrape Direct inspection A2 Cuscuta spp. Dodder Direct inspection A2 LENTIL Alfalfa mosaic virus Bean yellow mosaic ELISA or TBIA A2 Broad bean stain virus Broad bean stain ELISA or TBIA A2	Pea seed-borne mosaic virus	Pea seed-borne mosaic	ELISA or TBIA	A2
Colletotrichum lindemuthianumAnthracnoseAgar plate testB1Fusarium spp.WiltFreezing blotter test or agar plate testB2Bruchus spp.Bean seed beetleDirect inspectionA2Callosobruchus spp.Cowpea seed beetleDirect inspectionA2Ditylenchus dipsaci, D. gigasStem nematodesNematode extractionA2Orobanche & Phelipanche spp.BroomrapeDirect inspectionA2Cuscuta spp.DodderDirect inspectionA2LENTILAlfalfa mosaic virusAlfalfa mosaicELISA or TBIAA2Bean yellow mosaic virusBean yellow mosaicELISA or TBIAA2Broad bean stain virusBroad bean stainELISA or TBIAA2	Didymella fabae (Ascochyta fabae)	Ascochyta blight	Agar plate test	A2
Fusarium spp. Wilt Freezing blotter test or agar plate test B2 Bruchus spp. Bean seed beetle Direct inspection A2 Callosobruchus spp. Cowpea seed beetle Direct inspection A2 Ditylenchus dipsaci, D. gigas Stem nematodes Nematode extraction A2 Orobanche & Phelipanche spp. Broomrape Direct inspection A2 Cuscuta spp. Dodder Direct inspection A2 LENTIL Alfalfa mosaic virus Bean yellow mosaic virus Bean yellow mosaic ELISA or TBIA A2 Broad bean stain virus Broad bean stain ELISA or TBIA A2	Botrytis cinerea, Botrytis fabae, B. fabiopsis	Chocolate spot	Agar plate test	A2
Bruchus spp. Bean seed beetle Direct inspection A2 Callosobruchus spp. Cowpea seed beetle Direct inspection A2 Ditylenchus dipsaci, D. gigas Stem nematodes Nematode extraction A2 Orobanche & Phelipanche spp. Broomrape Direct inspection A2 Cuscuta spp. Dodder Direct inspection A2 LENTIL Alfalfa mosaic virus Alfalfa mosaic ELISA or TBIA A2 Broad bean stain virus Broad bean stain ELISA or TBIA A2	Colletotrichum lindemuthianum	Anthracnose	Agar plate test	B1
Callosobruchus spp. Cowpea seed beetle Direct inspection A2 Ditylenchus dipsaci, D. gigas Stem nematodes Nematode extraction A2 Orobanche & Phelipanche spp. Broomrape Direct inspection A2 Cuscuta spp. Dodder Direct inspection A2 LENTIL Alfalfa mosaic virus Alfalfa mosaic ELISA or TBIA A2 Bean yellow mosaic virus Bean yellow mosaic ELISA or TBIA A2 Broad bean stain virus Broad bean stain ELISA or TBIA A2	Fusarium spp.	Wilt	Freezing blotter test or agar plate test	B2
Ditylenchus dipsaci, D. gigas Stem nematodes Nematode extraction A2 Orobanche & Phelipanche spp. Broomrape Direct inspection A2 Cuscuta spp. Dodder Direct inspection A2 LENTIL Alfalfa mosaic virus Alfalfa mosaic ELISA or TBIA A2 Bean yellow mosaic virus Bean yellow mosaic ELISA or TBIA A2 Broad bean stain virus Broad bean stain ELISA or TBIA A2	Bruchus spp.	Bean seed beetle	Direct inspection	A2
Orobanche & Phelipanche spp.BroomrapeDirect inspectionA2Cuscuta spp.DodderDirect inspectionA2LENTILAlfalfa mosaic virusAlfalfa mosaicELISA or TBIAA2Bean yellow mosaic virusBean yellow mosaicELISA or TBIAA2Broad bean stain virusBroad bean stainELISA or TBIAA2	Callosobruchus spp.	Cowpea seed beetle	Direct inspection	A2
Cuscuta spp. Dodder Direct inspection A2 LENTIL Alfalfa mosaic virus Alfalfa mosaic ELISA or TBIA A2 Bean yellow mosaic virus Bean yellow mosaic ELISA or TBIA A2 Broad bean stain virus Broad bean stain ELISA or TBIA A2	Ditylenchus dipsaci, D. gigas	Stem nematodes	Nematode extraction	A2
LENTIL Alfalfa mosaic virus Alfalfa mosaic ELISA or TBIA Bean yellow mosaic virus Bean yellow mosaic Broad bean stain virus Broad bean stain ELISA or TBIA A2 A2	Orobanche & Phelipanche spp.	Broomrape	Direct inspection	A2
Alfalfa mosaic virusAlfalfa mosaicELISA or TBIAA2Bean yellow mosaic virusBean yellow mosaicELISA or TBIAA2Broad bean stain virusBroad bean stainELISA or TBIAA2	Cuscuta spp.	Dodder	Direct inspection	A2
Bean yellow mosaic virusBean yellow mosaicELISA or TBIAA2Broad bean stain virusBroad bean stainELISA or TBIAA2	LENTIL			
Broad bean stain virus Broad bean stain ELISA or TBIA A2	Alfalfa mosaic virus	Alfalfa mosaic	ELISA or TBIA	A2
	Bean yellow mosaic virus	Bean yellow mosaic	ELISA or TBIA	A2
Cucumber mosaic virus Cucumber mosaic ELISA or TBIA A2	Broad bean stain virus	Broad bean stain	ELISA or TBIA	A2
	Cucumber mosaic virus	Cucumber mosaic	ELISA or TBIA	A2

Table 1 cont'd

Crop/Pests	Common name	Detection methods	Category*
Pea seed-borne mosaic virus	Pea seed-borne mosaic	ELISA or TBIA	A2
Didymella lentis (Anamorph: Ascochyta lentis)	Ascochyta blight	Agar plate test	A2
Botrytis cinerea	Gray mold	Agar plate test	A2
Phoma medicaginis var. medicaginis	Phoma blight	Agar plate test	A2
Colletotrichum lindemuthianu, Colletotrichum truncatum	Anthracnose	Agar plate test	B1
Fusarium oxysporum f.sp. lentis	Fusarium wilt	Freezing blotter test or agar plate test	B1
Stemphylium botryosum	Stemphylium blight	Agar plate test	B1
Cuscuta spp.	Dodder	Direct inspection	A2
Orobanche & Phelipanche spp.	Broomrape	Direct inspection	A2
Bruchus lentis, Bruchus ervi	Lentil weevil	Direct inspection	A2
Callosobruchus maculatus, Callosobruchus chinensis	cowpea seed beetle	Direct inspection	A2
Ditylenchus dipsaci	Stem and bulb nematode	Nematode extraction test	A2
Orobanche & Phelipanche spp.	Broomrape	Direct inspection	A2
Cuscuta spp.	Dodder	Direct inspection	A2
FIELD PEA			
Pea seed-borne mosaic virus	Pea seed-borne mosaic	ELISA or TBIA	A2
Pseudomonas syringae pv. pisi	Bacterial blight	Agar plate and slide agglutination tests	A2
Ascochyta pinodes (= Didymella pinodes)	Ascochyta blight	Agar plate test	A2
Ascochyta pisi	Leaf and pod spot	Agar plate test	A2
Botrytis cinerea	Grey mold	Agar plate test	A2
Fusarium oxysporum f.sp. pisi	Fusarium wilt	Agar plate test	B2
Orobanche & Phelipanche spp.	Broomrape	Direct inspection	A2
Bruchus pisorum	Pea weevil	Direct inspection	A2
FORAGE LEGUMES (VETCHES, GRASS PEA & O	OTHERS FORAGE CROP	PS)	
Alfalfa mosaic virus	Alfalfa mosaic	ELISA or TBIA	A2
Bean yellow mosaic virus	Bean yellow mosaic	ELISA or TBIA	A2
Broad bean stain virus	Broad bean stain	ELISA or TBIA	A2
Cucumber mosaic virus	Cucumber mosaic	ELISA or TBIA	A2
Pea seed-borne mosaic virus	Pea seed-borne mosaic	ELISA or TBIA	A2
Curtobacterium flaccumfaciens pv. flaccumfaciens	Bacterial blight	Agar plate and slide agglutination tests	A2
Pseudomonas syringae pv. phaseolicola	Halo blight	Agar plate and slide agglutination tests	A2
Xanthomonas axonopodis pv. phaseoli	Common blight	Agar plate and slide agglutination tests	A2
Ascochyta spp.	Ascochyta blight	Agar plate test	A2
Botrytis cinerea	Gray mold	Agar plate test	A2
Colletotrichum lindemuthianu, Colletotrichum truncatum	Anthracnose	Agar plate test	B1
Fusarium oxysprorum	Fusarium wilt	Agar plate test	B1
Phoma spp.	Phoma blight	Agar plate test	A2
Acanthoscelides	Bean weevils	Direct inspection	A2
Ditylenchus dipsaci	Stem and bulb nematode	Nematode extraction	A2

^{*} A1 = Quarantine not recorded (zero tolerance); A2 = Quarantine recorded (zero tolerance); B1 = Quarantine recorded with specific tolerance level; B2 = Non-quarantine, recorded.

^{**} ELISA = Enzyme linked immunosorbent assay; TBIA = Tissue blot immunoassay; Direct inspection = Can be by visual or by microscope, i.e., if an insect is noticed, using a binocular is useful to determine the species; also, if bunt balls are found, specimens from them should be examined under a microscope to be identified.

Table 2. Shipping requirements for germplasm and nursery exchanges with different ICARDA cooperating countries

	ort nit	Declaration						ice	С	0]	arks
Country	Import permit	Wheat	Barley	Faba bean	Chickpea	Lentil	Grass pea	Invoice	CO	GMO	Remarks
AFGHANISTAN											
ALGERIA								+	+	+	
ARMENIA											
AUSTRALIA	+										Letter to AQIS and to the cooperator
AZERBAIJAN											
BANGLADESH											
BHUTAN	+										
BULGARIA											
KAZAKHSTAN KYRGYZ REPUBLIC TAJIKISTAN UZBEKISTAN	+	psi	lostacha hrus pau	ya, Sola ıcifloru	e from quarantine types of Ami num rostratum, Solarum triflor s (tribuloides), Trogoderma gra a and other hazardous organism	rum, Acroptilon re anarium, Paralipsa	epens,	+			
CANADA	+										Untreated samples
CHILE					The applied doses and product in the seed treatment and fumigation must be indicated on the phytosanitary certificate with additional declaration that 'the seeds come from a crop inspected during active growth and found free of Ascochyta rabiei'.	The applied product and doses in the seed treatment and fumigation must be indicated on the phytosanitary certificate.					No need for IP
CHINA					•					+	
COLOMBIA											
CYPRUS											
ECUADOR											

Table 2. Cont'd

	ب با			Declar	ration			a)			g
Country	Import	Wheat	Barley	Faba bean	Chickpea	Lentil	Grass pea	Invoice	8	GMO	Remarks
EGYPT	+							+	+		
ETHIOPIA	+	Seeds harvested from fields which are inspected during active growth stages and found to be free of virus and other diseases (Karnal bunt) and are not GMO products.	Seeds harvested from fields which are inspected during active growth stages and found to be free of virus and other diseases (Karnal bunt) and are not GMO products.	inspected durin		lds which have been with and found to be er diseases.	Seeds are free from seed-borne pathogens and insect pests, and free from natural soil.				
FRANCE		•									
GERMANY											
GREECE											
GUYANA	+										
HUNGARY											
INDIA	+	Bread and durum wheat seeds are free from Tilletia controversa, Claviceps purpurea, Sitophilus granarius.	Barley seeds are free from Pseudomonas syringae pv. atrofaciens, barley stripe mosaic (Hordeivirus), Claviceps purpurea, Sitophilus granaries.	Faba bean seeds should free from Ascochyta fabae, Heterodera glycies, Ditylenchus dipsaci, broad bean viruses viz. mottle, necrosis, strain (Comovirus), true mosaic, wilt virus 1 and 2.	Chickpea seeds must be free from pod and stem blight.	Lentil seeds must be free from Acanthoscelides obtectus, Bruchidius algiricus, Bruchus atomarius, Bruchus ervi, Bruchus loti, Bruchus luteicornis, Bruchus rufimanus, Bruchus rufipes, Bruchus signaticornis, Bruchus tristiculus, Bruchus tristis, Bruchus ulicis, Ditylenchus dipsaci.	Grass pea seeds must be free from Bruchidius jocosus, Bruchus rufimanus, B.rufipes, B.tristiculus, B.tristis.	+			Letter to NBPGR and to cooperators

Table 2. Cont'd

	ort		De	eclaration				ice		0	ırks
Country	Import permit	Wheat	Barley	Faba bean	Chickpea	Lentil	Grass pea	Invoice	CO	GMO	Remarks
IRAN	+	Wheat seeds must be free from Alternaria triticina.									Seed treatment on PC
IRAQ											
ITALY											
JORDAN											
LEBANON	+							+	+		
LESOTHO											
LIBYA											
MAURITANIA											
MEXICO	+							+	+		Special requirements depending on the instructions
MOROCCO										a	
NEPAL	+										
NIGERIA											
PAKISTAN											
PALESTINE								+	+		
PERU											
PORTUGAL											
ROMANIA											
SENEGAL											
SERBIA											

Table 2. Cont'd

	ort		Declarati	ion				oice		0	ırks
Country	Import permit	Wheat	Barley	Faba bean	Chickpea	Lentil	Grass pea	Invoice	CO	GMO	Remarks
SOUTH AFRICA	+	Wheat parent plants must be inspected during active growth and be free from Tilletia controversa (cereal strain) and Alternaria triticina. OR The seeds must be laboratory tested and found free from Tilletia indica and Anguina tritici.	Barley parent plants must be inspected during active growth and be free from Ustilago nuda. OR The seeds must be treated with an appropriate fungicide not more than 14 days prior to export, especially against Ustilago nuda.				·				
SPAIN											
SUADI ARABIA											
SUDAN								+	+	+	
SWITZERLAND											
SYRIA	+							+	+	+	
TUNISIA								+	+	+	
TURKEY	+							+	+	+	
TURKMENISTAN											
UKRAINE											
USA	+							+	+		Letter to USDA and to the cooperator
YEMEN											
ZIMBABWE										+	

Annex 1. Seed Dispatch Request Proforma

То	ICARDA Seed Health Laboratory, Lebanon/Morocco
SHL ship. no.	
Originator (scientist name)	
Date	
Crop	
Seed source	
Budget code	
Net wt. (kg)	
Gross wt. (kg)	
No. of boxes	
Receiver name	
Receiver address	
P.O. Box	
City	
Country	
Fax	
E-mail	
Tel.	
Mobile	
Dispatch mode	
Custom airport (point of entry)	
Seed treatment	
Fumigation requirement	
Seed health testing	
Import permit certificate	
Phytosanitary required	
Non-GMO certificate	
Donation certificate/invoice	
Additional remarks	

Annex 2. Sample phytosanitary certificate-Lebanon

Name & address of e. ICARDA- LEBANON Name & address of in Dr Filippo Bassi		اسم وعنوان المصد	Ministry of Ag Plant Resource Import, Export	الجمهورية اللبنانية Ministry of Agriculture plant Resources Directorate Import, Export & Plant Quarantine Department				
ICARDA Rabat office, I Rue Hafiane Cherkaoui Rabat, Morocco	Rabat Instituts ,							
Means of conveyance By Plane	e & No.	وسبلة النقل ورقمه		ة الصحة الزراعية (النباة ytosanitary certifi 7				
Point of entry		نقطة الدخول		nt Protection Organia لجهة المختصة بوقاية النباث ة	zation of			
Rabat, Morocco				могоссо				
بلد البنشأ Country of origin	الوزن/کجم Weight kg		عد الطرود ووصف er & description of packages	الاسم العلمي للتباتات Botanical name	اسم المنتج Name of produce			
Lebanon	31.0 kg		3 Boxes	Triticum durum	Durum wheat			
يدة البلائمة، ووجدت خالية من شتر اطلات الخاصة بالإفات غير This is to certify that t and/or tested accordin specified by the import	غررد، بما في ذلك الأ he plants, plan ing to appropriat ing contracting	ى الطرف المتعاقد المب t products or oth e official proced party and to con	فا امتعلیات الصحة النباتیة لا غری . ner regulated articles lures and are consid form with the current	دها الطرف المتعاقد المستورد رو ثيرت خالية اسلسا من الإفات الار described hereunder I ered to be free from phytosanitary requirem	فات الحجر الزراعي التي حد الحجرية الخاضعة للواتح واع nave been inspected the quarantine pests tents of the importing			
pests.		,		are deemed to be prac				
خیر Disinfestations a Chemical (active ing Treatment	redient)		ment المادة الكب		مكان وتاريخ الاصدار (١١٥ م ١١٠ م ا ١١٠ م ا ١١٠ م ا ١١٠ م ا المختل المختلف ال			
ريض ودرجة الحرارة	C مدة التع	oncentration is	Stamp of نسبة الثرك	service	الختم الرسمي المات			
Duration and Temp	perature			20134	600			
Additional information		، اضافیة	تجم عن هذه الشهادة	توسنان محورات قانونیة او مالیة قد ا				
No financial liability	with respect to	this certificate	shall attach to the	Ministry of Agricultu	re or to any of it is			

Annex 3. Certificate of donation

Date:	

CERTIFICATE of DONATION

ICARDA, the International Center for Agricultural Research in the Dry Areas, declares that the shipment about:

XX kg of [Common & botanical names of the crop(s)]

is destined for:

COOPERATOR'S FULL ADDRESS

The samples are for experimental purposes only. The samples are unfit for human consumption and have no commercial value (price = USD \$1.00). No payment has been made, nor will be made, by the consignee.

Safaa Kumari Head of ICARDA Seed Health Lab. & Plant Virologist Email: s.kumari@cgiar.org

Annex 4. GMO free declaration

	Date:
<u>Declaration</u> <u>Seeds are not/does not contain</u> <u>Genetically Modified Organisms (GMC</u>	Os)
ICARDA, the International Center for Agricultural Research in the Dry Areas, declares that the s XX kg of [Common & botanical names of the crop(s)]	shipment of:

is destined for:

COOPERATOR'S FULL ADDRESS

We guarantee the absence of adventitiously introgressed GM materials in these genetic samples because, to the best of our knowledge, GMOs of our mandate crops are not grown commercially.

We guarantee that these seeds were developed using conventional plant breeding methodologies that did not involve gene transformation.

Director General ICARDA

Annex 5. Commercial invoice

Data	
Date:	

COMMERCIAL INVOICE

To whom it may concern

FROM: ICARDA-office P.O. Box 114/5505 Beirut, Lebanon

Tel: +961 1843472/813303

INVIOCE NO: # *XX/2016*

TO:

COOPERATOR'S FULL ADDRESS

DESCRIPTION	QUANTITY (box)	WEIGHT/ NET (kg)	WEIGHT/ GROSS (kg)	ESTIMATED PRICE (USD)	
Common & botanical names of the crop(s)	X	XX	XX	0	
TOTAL	X	XX	XX	0	

X **box(es)** containing experimental seed were donated for research purposes without any commercial value. The estimated value is USD **\$0.00** 'for customs purposes only'.

Country of Origin: Lebanon/Morocco

Research Platform Director, ICARDA (Lebanon/Morocco)

Annex 6. Import permit for Lebanon

	Date:						
Import Permit (IP) seed request							
	for research purpose by ICARDA Scientists						
TO: ICARDA's Seed Health Laboratory							
FROM:							
SUBJECT: Importingseeds for research purpose only from							
I. DESCRIPTIONS OF CONSIGNMENT: Name and address of exporter: Declared name and address of consignee: Final destination: Port of entry: Origin: Purpose/end use: Quantity (gross weight): Quantity (net weight): Scientific name of the crop: Common name of the crop: Number of genotypes and number of boxes: Seed treatments:							
II. GENERAL IMPORT CONDITIONS:	d weeds), soil, and other						

Annex 7. Report for destroying seeds and plants infected with quarantine pests

REPORT FOR DESTROYING SEEDS AND PLANTS INFECTED WITH QUARANTINE PESTS						
30	Science for Better Livelihoods in Dry Areas		Seed Healtl	n Laboratory (Lebanon/Moroc	co)	
Date	of application:					
SHL	expert name:					
Coun	try of origin of seeds:					
No.	Description	Program		Quantity	Weight	Shipment description
1						
3						
4						
		Reason f	for destruction	of seeds/plants		
Comi	mon name of the pest(s)	:				
Scien	tific name of the pest(s)	:				•••••
ICARDA, the International Center for Agricultural Research in the Dry Areas, certified that all seeds or plants are condemned according to the provision of the platform hosting country plant quarantine laws.						
			Destruction d			
Destruction of the above materials was carried out at the below location under the supervision of the Seed Health Scientific Committee established by ICARDA Platform Director/Country representative.						
Location: Date:						
Seed Health Committee Members			Name of Platform Director/Country Representative			
N	ame	Signature				
1.				Name:		
2.						
3.				Signature:		
4.						

Copyright and Fair Use:



This publication is licensed for use under the Creative Commons

Attribution-Non-commercial-Share Alike 3.0 Unported License. To view this license, visit http://creativecommons.org/licenses/by-nc-sa/3.0/. Unless otherwise noted, you are free to copy, duplicate, or reproduce and distribute, display, or transmit any part of this publication or portions thereof without permission and to make translations, adaptations, or other derivative works under the following conditions:

- **(†) ATTRIBUTION**. The work must be attributed, but not in any way that suggests endorsement by the publisher or the author(s)
- **S** NON-COMMERCIAL. Th¬is work may not be used for commercial purposes.
- **SHARE ALIKE.** If this work is altered, transformed, or built upon, the resulting work must be distributed only under the same or similar license to this one.

Published by Biodiversity and Integrated Gene Management Program, ICARDA



About ICARDA

The International Center for Agricultural Research in the Dry Areas (ICARDA) is the global agricultural research organization working with countries in the world's dry and marginal areas to deliver sustainable systems solutions that increase productivity, improve rural nutrition, and strengthen national food security. ICARDA's integrated approach includes new crop varieties; agronomy; on-farm water productivity; natural resources management; rangeland and small ruminant production; and socioeconomic and policy research to better target poverty issues and accelerate technology adoption. A member of CGIAR Consortium, ICARDA works closely with national agricultural research programs and other partners in more than 40 countries across North and Sub-Saharan Africa, and Central, South, and West Asia.

November 2016

International Center for Agricultural Research in the Dry Areas (ICARDA) PO Box 114/5055, Beirut, Lebanon